

# 2022 Annual Site Environmental Report For

## Thomas Jefferson National Accelerator Facility



## **Prepared for:**

United States Department of Energy

Thomas Jefferson Site Office

Thomas Jefferson National Accelerator Facility

12000 Jefferson Avenue

Newport News, Virginia 23606

# TABLE OF CONTENTS

EXE	CUTIV	E SUMMARY	iv
1	INT	RODUCTION	6
	1.1	SITE LOCATION	6
	1.2	SITE HISTORY	7
	1.3	ENVIRONMENTAL SETTING	7
	1.4	SITE MISSION	8
		1.4.1 PRIMARY OPERATIONS AND ACTIVITIES AT THE SITE:	8
		1.4.2 RELEVANT DEMOGRAPHIC INFORMATION	11
2	CON	IPLIANCE SUMMARY	12
	2.1	COMPLIANCE STATUS	12
		2.1.1 NATIONAL ENVIRONMENTAL POLICY ACT (NEPA)	12
		2.1.2 AIR QUALITY & PROTECTION	12
		STRATOSPHERIC OZONE-DEPLETING SUBSTANCES (ODS)	12
		GREENHOUSE GAS (GHG) EMISSIONS	13
		2.1.3 WATER QUALITY & PROTECTION	13
		2.1.4 CONFORMANCE WITH ENERGY INDEPENDENCE AND SECURITY ACT (EISA) SECTION 438	17
		2.1.5 FUTURE STRATEGIES FOR EISA SECTION 438 CONFORMANCE	17
		2.1.6 OTHER ENVIRONMENTAL STATUTES & EXECUTIVE ORDERS	18
		OIL POLLUTION CONTROL	18
		PFAS AND ADDITIONAL EMERGING CONTAMINANTS	19
		2.1.7 DOE O 436.1 AND E.O. 13834 – SITE SUSTAINABILITY PLAN	21
		2.1.8 REDUCTIONS IN THE GENERATION AND/OR TOXICITY OF HAZARDOUS WASTE THROUGH POLLUTION PREVENTION	25
		2.1.9 REDUCTION OR ELIMINATION OF ACQUISTION OF TOXIC AND HAZARDOUS CHEMICALS AND MATERIALS	26
		2.1.10 ENVIRONMENTALLY PREFERABLE PURCHASING	26

		2.1.11 ELECTRONIC STEWARDSHIP	26
		2.1.12 RECYCLING PRACTICES	27
		2.1.13 RESOURCE CONSERVATION & RECOVERY ACT (RCRA)	27
		2.1.14 EMERGENCY PLANNING AND COMMUNITY RIGHT-TO-KNOW ACT (EPCRA)	27
		2.1.15 ENVIRONMENTAL RESTORATION & WASTE MANAGEMENT	28
		2.1.16 OTHER WASTES	28
		2.1.17 RELEVANT DEMOGRAPHIC INFORMATION	29
		2.1.18 FEDERAL INSECTICIDE, FUNGICIDE, & RODENTICIDE ACT (FIFRA)	29
	2.2	UNPLANNED RELEASES	29
	2.3	SUMMARY OF PERMITS	30
	2.4	RADIATION PROTECTION	
	2.5	ENVIRONMENTAL OVERSIGHT	
3	ENV	IRONMENTAL MANAGEMENT SYSTEM	32
	3.1	ENVIRONMENTAL OPERATING EXPERIENCE	32
	3.2	ACCOMPLISHMENTS, AWARDS & RECOGNITION	34
	3.3	ENVIRONMENTAL PERFORMANCE MEASUREMENT	35
4		IRONMENTAL RADIOLOGICAL PROTECTION PROGRAM AND DOSE ESSMENT	36
	4.1	RADIOLOGICAL DISCHARGES & DOSES	36
		4.1.1 RADIATION IN THE ENVIRONMENT	36
		4.1.2 RADIATION EXPOSURE PATHWAYS AT TJNAF	37
		4.1.3 MONITORING OF POTENTIALLY ACTIVATED WASTEWATER	39
		4.1.4 AIRBORNE RADIONUCLIDES	40
		4.1.5 DIRECT RADIATION MONITORING	42
		4.1.6 GROUNDWATER MONITORING	44
		4.1.7 OTHER ENVIRONMENTAL SURVELLIENCE	45
	4.2	CLEARANCE OF PROPERTY CONTAINING RESIDUAL RADIOACTIVE	45
	4.3	POTENTIAL DOSE TO THE PUBLIC	47

	4.4	ADDRESSING RADIATION PROTECTION FOR BIOTA IN ASER	49
		4.4.1 DOSE RATE LIMITS FOR PROTECTION OF BIOTA & METHODS FOR COMPLIANCE	49
	4.5	UNPLANNED RADIOLOGICAL RELEASES	53
	4.6	ENVIRONMENTAL RADIOLOGICAL MONITORING	53
5	GRO	JNDWATER PROTECTION PROGRAM	54
6	QUA	LITY ASSURANCE (QA)	57
7	ACRO	ONYMS LIST	59
3	FIGU	RES	64

## **EXECUTIVE SUMMARY**

This Annual Site Environmental Report documents the U.S. Department of Energy's (DOE) Thomas Jefferson National Accelerator Facility's (TJNAF, also known as Jefferson Lab) environmental protection program and its performance in 2022. This report presents results from environmental compliance and monitoring programs that are within the scope of TJNAF's existing environmental permits, applicable regulations and the Environmental Management System (EMS). This report also provides the DOE and the public with information regarding the impact of radioactive and non-radioactive pollutants, if any, resulting from TJNAF operations.

Jefferson Science Associates, LLC (JSA), is the managing and operating contractor of the TJNAF. JSA is a Southeastern Universities Research Association (SURA) owned Limited Liability Company committed to achieving Department of Energy science goals through a disciplined approach to laboratory operations and business management.

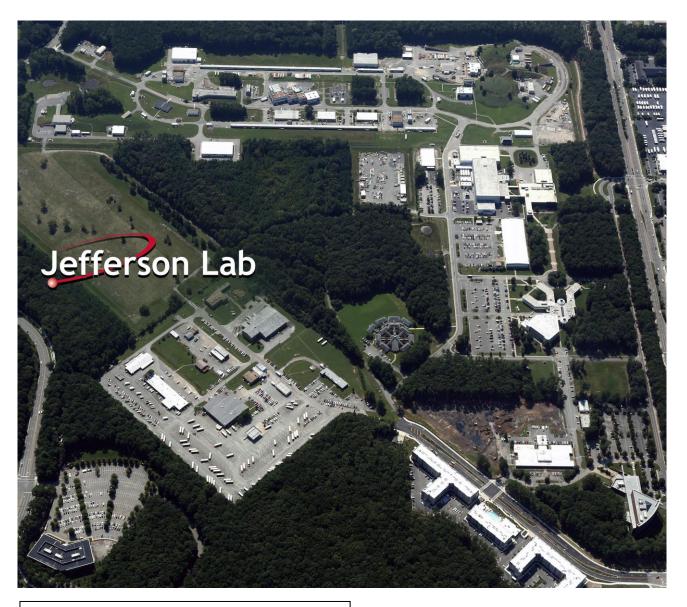
"TJNAF, a forefront U.S. Department of Energy Nuclear Physics research facility, provides world-class, unique research capabilities and innovative technologies to serve an international scientific user community. Specifically, the facility's mission is to:

- Deliver discovery-caliber research by exploring the atomic nucleus and its fundamental constituents, including precise tests of their interactions;
- Apply advanced particle accelerator and detector technologies to address challenges of modern society;
- Advance knowledge of science and technology through education and public outreach, and;
- Provide responsible and effective stewardship of resources."

At the Continuous Electron Beam Accelerator Facility (CEBAF), the electron beam begins its first pass at the injector and proceeds through the underground racetrack-shaped accelerator tunnel at nearly the speed of light. The accelerator uses Superconducting Radio-Frequency (SRF) technology to drive electrons to higher and higher energies. The accelerator's electron beam is capable of simultaneous use by four experimental halls, three of which are circular, partially buried domed chambers. A fourth experimental hall transitions from a below grade to an above grade facility. The special equipment in each experimental hall records the interactions between incoming electrons and the target materials. A continuous electron beam is necessary to accumulate data at an efficient rate, yet ensures that each interaction is separate enough for precise measurements.

In 2022, planning and design activities resumed for the CEBAF Center Renovation and Expansion project and the Water Reuse project. Preliminary planning was initiated for the Jefferson Lab Data Center project and the Laydown Yard Expansion project. Also during 2022, the Electric Vehicle (EV) Charging Stations project was completed and several EV charging stations were successfully installed onsite.





Aerial view of TJNAF, facing towards the south. The racetrack outline of the Continuous Electron Beam Accelerator Facility (CEBAF) loop is located in the top portion of the photo, while the experimental halls are located to the right and the left of the accelerator loop.

## LOW ENERGY RECIRCULATOR FACILITY (LERF)

TJNAF's Low Energy Recirculator Facility was developed using the facility's expertise in superconducting radiofrequency (SRF) accelerators. As an FEL, the facility provided a high-power tunable infrared laser while also providing ultraviolet laser light, including vacuum ultraviolet light, and Terahertz light. Currently, the facility is using the term Low Energy Recirculator Facility, or LERF, to refer to this facility, as future missions with potentially broader scope are under development. The LERF conducted a DarkLight Experiment in 2016. Radioisotope production research and development experiments occurred in 2020-2021. The facility is also used for SRF component testing.

#### **RESEARCH AREAS**

Staff and visiting scientists continued using the Center for Advanced Studies of Accelerators (CASA), the Institute for SRF Science and Technology, and the Lattice Quantum Chromodynamics Computing Project to perform research and development programs. This research provides technology and associated experience for the construction of new accelerators for DOE Office of Science research projects at other facilities in nuclear physics, basic energy sciences, and highenergy physics.

## **INTEGRATED SAFETY MANAGEMENT (ISM) SYSTEM**

Through ISM, TJNAF incorporates Environment, Safety, and Health (ES&H) requirements into all work procedures. The primary objective of ISM is to ensure that safety, health and environmental protection are a part of routine work that is always included in the planning and execution of routine work and projects.

### **ENVIRONMENTAL MANAGEMENT SYSTEM (EMS)**

TJNAF's EMS is established and maintained to conform to the ISO 14001 Standard for Environmental Management Systems and DOE Order requirements. Its principles continually improve the practices of environmental stewardship at the facility. The EMS is integrated within the ISM System.

### REQUIREMENTS IDENTIFICATION PROCESS

Requirements are comprised of the laws, regulations, and standards necessary and sufficient to ensure worker and public health and safety, and to protect the environment. TJNAF continually identifies new and changing requirements for inclusion into its programs. Subject matter experts



follow the development of new requirements, evaluating the applicability to existing facility operations.

## IMPLEMENTATION OF THE NATIONAL ENVIRONMENTAL POLICY ACT (NEPA)

Construction activities, all accelerator upgrades and large/unique experiments are subject to review under the NEPA. The initial construction, two upgrades to CEBAF, and new buildings screened for compliance with NEPA regulations through the preparation of four Environmental Assessments (EAs). Site-specific NEPA Categorical Exclusions cover routine activities and special projects that do not have individual or cumulative significant environmental impacts and do not require the preparation of an EA or Environmental Impact Statement. All approved NEPA reviews and associated documentation are available on DOE's Public Reading Room.

# RADIOLOGICAL AND NON-RADIOLOGICAL RELEASES TO THE PUBLIC FROM SITE OPERATIONS

In 2022, there were no unplanned radiological or non-radiological releases to the environment due to accelerator operations. Releases from normal operations were within permit and regulatory limits and had negligible impact to the public and no health or safety implications.

### **ENVIRONMENTAL PERFORMANCE MEASURES**

TJNAF measures its environmental performance in several ways. In 2022, the DOE gave JSA a B+ for its ability to "Sustain Excellence and Enhance Effectiveness of Integrated Safety, Health, and Environmental Protection." Additionally, TJNAF reports annually to the Office of the Federal Environmental Executive and tracks numerous internal environmental performance metrics – all of which indicated success in 2022.

## **INSPECTION**

TJNAF's inspection programs demonstrate its commitment to protect the environment, public health and safety. To ensure operations and activities are performed effectively staff and external agencies, including the DOE Site Office, State of Virginia, and the local sanitation district, conduct inspections. This report includes independent inspection results, including detailed comments on TJNAF's record of compliance with applicable laws and regulations. TJNAF also conducts routine self-inspections for onsite stormwater management, RCRA hazardous waste compliance inspections, TJNAF Hurricane Warden inspections and safety observations.



#### **GENERAL COMPLIANCE**

TJNAF's ES&H Manual facilitates integration of general environmental compliance initiatives into site operations. This report presents TJNAF's environmental compliance activity performance in 2022 and focuses on those dealing with water resources and public health. Only one significant compliance issue arose during 2022 which included a deficiency with completing meter calibrations for 11 of the 35 total flow meters onsite that measure discharge volumes to sanitary sewer under the TJNAF's existing industrial wastewater permit with the Hampton Roads Sanitation District (HRSD). Calibration of all onsite meters was required at the time of permit renewal in February of 2022. This was not able to be completed at the time due to the inability to calibrate the meters without a shutdown of related systems being measured by specific meters. However, TJNAF was able to mitigate the issue by providing a corrective action plan to the HRSD with a description of the calibration schedule for the remaining meters. HRSD informed the TJNAF that perfect compliance for all of 2023 would reestablish the TJNAF as a recipient of the HRSD Gold Award.

#### AWARDS AND RECOGNITIONS

In 2022, TJNAF was awarded a DOE Gold GreenBuy Award from the Department of Energy's Office of Sustainable Environmental Stewardship for meeting leadership goals for 11 priority products in 6 different categories. TJNAF achieved the Gold level award for the sixth consecutive year, which also earned the Facility with the GreenBuy Superior Award for the second consecutive year.

In 2022, TJNAF was also recognized by the Virginia Department of Environmental Quality (DEQ) as an Exemplary Environmental Enterprise (E3) facility within the Virginia Environmental Excellence Program (VEEP). The VEEP consists of three levels: E2 – Environmental Enterprise; E3 – Exemplary Environmental Enterprise; and E4 – Extraordinary Environmental Enterprise. The E3 level is for facilities with fully-implemented Environmental Management Systems (EMS), pollution prevention programs and demonstrated environmental performance.











## 1 INTRODUCTION

## 1.1 SITE LOCATION

The Thomas Jefferson National Accelerator Facility (TJNAF), also known as Jefferson Lab is located in the Oyster Point Business Park within the City of Newport News, Virginia. *Figure 1 – Regional and Site Map of TJNAF*, depicts the facility's location and buildings.

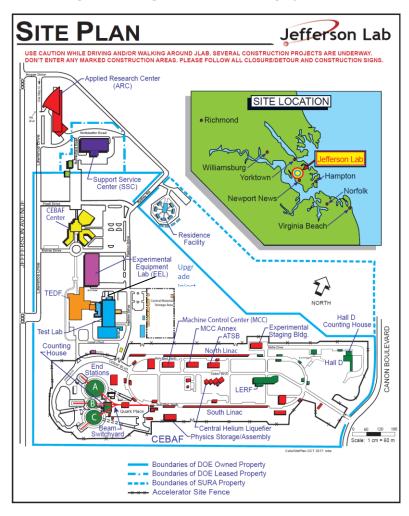
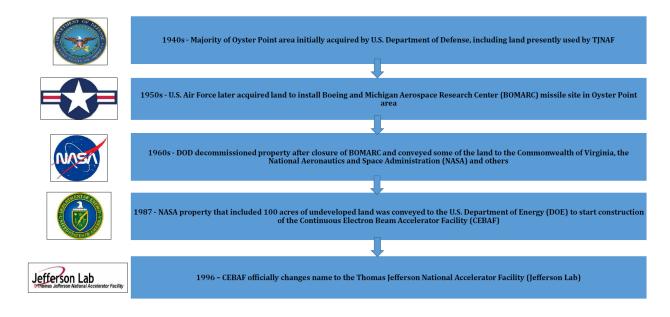


Figure 1 – Regional and Site Map of TJNAF



## 1.2 SITE HISTORY

Prior to the construction of TJNAF, there were several users of this general area of Newport News. The U.S. Department of Defense (DOD) acquired most of the Oyster Point area, including the land presently used by TJNAF. The U.S. Air Force later acquired the land and installed a Boeing and Michigan Aerospace Research Center (BOMARC) missile site on a portion of the property. After closure of BOMARC, the DOD decommissioned the property and conveyed some land to the Commonwealth of Virginia, the National Aeronautics and Space Administration (NASA), and others. Ownership of the NASA property, including 100 acres of undeveloped land, was conveyed to the DOE in 1987. An additional 52 acres of land was also transferred to the DOE from other sources. The total DOE-owned parcel, upon which TJNAF is built, is 169 acres.



## 1.3 ENVIRONMENTAL SETTING

The most comprehensive reviews that bound the site's environmental constraints are the four EAs completed under the NEPA. Each evaluated the potential impact of the site (or of proposed changes to the site) on cultural resources, air quality, water quality, noise, wetlands, endangered and threatened species, and a host of other subjects.

Environmental Assessments (EAs) conducted at TJNAF include:

• 1987 EA that yielded a "Finding of No Significant Impact (FONSI)" associated with the initial construction of the CEBAF;



- 1997 EA for the CEBAF upgrade (FONSI);
- 2002 EA for the LERF (formerly known as the FEL, or Free Electron Laser) upgrade/five building construction projects (FONSI), and
- 2007 EA for the 12GeV upgrade project (FONSI).

As a result, proposed projects have been completed with the assurance that no harm would come to the environment and therefore there was no need to prepare Environmental Impact Statements.



## 1.4 SITE MISSION

TJNAF, a U.S. Department of Energy nuclear physics research facility, provides world-class, unique research capabilities and innovative technologies to serve an international scientific user community.

Specifically, the mission is to:

- Deliver discovery-caliber research by exploring the atomic nucleus and its fundamental constituents, including precise tests of their interactions;
- Apply advanced particle accelerator, detector and other technologies to develop new basic research capabilities and to address the challenges of modern society;
- Advance knowledge of science and technology through education and public outreach, and;
- Provide responsible and effective stewardship of resources.

## 1.4.1 PRIMARY OPERATIONS AND ACTIVITIES AT THE SITE:

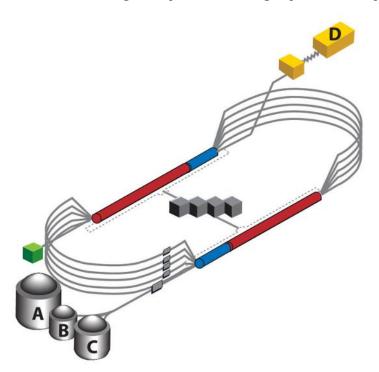
CONTINUOUS ELECTRON BEAM ACCELERATOR FACILITY (CEBAF)



 The CEBAF accelerator provides continuous wave electron beams with energies of 0.5 to 12 GeV. During 2022, experiments were conducted in all four of CEBAF's experimental end stations at up to full beam energy.

#### **END STATIONS**


- The Experimental Hall End Stations have complementary experimental equipment to support their primary functions.
  - Hall A has a pair of superconducting, high-resolution magnetic spectrometers optimized for precision electron-scattering, coincidence experiments.
  - Hall B houses the CEBAF Large Acceptance Spectrometer for the 12 GeV Upgrade (CLAS12). CLAS12 supports studies of both electron- and photoninduced reactions with forward-focused reaction products at increased luminosities.
  - Hall C contains two spectrometers; the High Momentum Spectrometer, and the Super High Momentum Spectrometer, which enables measurements of particles scattered at up to full beam momentum.
  - **Hall D** supports studies of photon-induced reactions using a solenoidal-based detector with high acceptance for charged particles and photons.





## INSTITUTE FOR SUPERCONDUCTING RADIO FREQUENCY (SRF) SCIENCE AND TECHNOLOGY

- o TJNAF's primary research and development facility provides continuous improvement efforts for the CEBAF and the LERF. Work includes:
  - Support of the operation, improvement and upgrade of the CEBAF.
  - Exploration of techniques for producing improved-performance SRF systems.



## **CENTER FOR ADVANCE STUDIES OF ACCELERATORS (CASA)**

CASA supports the site accelerators and evaluates future opportunities. Its primary mission is to generate, investigate, and distribute knowledge about advanced accelerator and beam physics, to facilitate and improve the results generated through the work performed at TJNAF. A secondary goal for the organization is to archive information generated by TJNAF's activities and make it available to guide future projects.

## LOW ENERGY RECIRCULATOR FACILITY (LERF)

O Designed and built with TJNAF's expertise in SRF accelerator technology. The LERF (formerly known as the FEL) facility was the world's highest-power tunable infrared laser and also provided ultraviolet laser light, including vacuum ultraviolet light, and Terahertz light. Currently, the facility is referred to as the Low Energy Recirculator Facility, or LERF. The LERF accelerator is not routinely operated and ran for only a short period. However, the LERF's SRF infrastructure has been routinely used to



support testing of superconducting cryomodules built by TJNAF for the LCLS-II accelerator at the SLAC National Accelerator Facility.

## **UPGRADED INJECTOR TEST FACILITY (UITF)**

 The UITF is a small scale electron beam accelerator which is designed to support physics experiments and improve on the design of the CEBAF electron beam injector. Commissioning and operation of this accelerator was completed in 2020 and its experimental program began.

#### 1.4.2 RELEVANT DEMOGRAPHIC INFORMATION

TJNAF is a world-class research facility. It attracts both resident and visiting physicists, and other scientists from around the world. In 2022, approximately 758 full-time physicists, engineers, technicians, and support staff worked at TJNAF and more than 1,694 academic and industrial researchers, from across the United States and approximately 37 countries and 277 institutions, participated in scientific collaborations.

Each year, research conducted at TJNAF produces more than one-third of all Nuclear Physics PhDs awarded in the United States.





## 2 COMPLIANCE SUMMARY

The following sections summarize TJNAF's 2022 compliance status related to local, state, Federal, and DOE requirements.

## 2.1 COMPLIANCE STATUS

## 2.1.1 NATIONAL ENVIRONMENTAL POLICY ACT (NEPA)

NEPA requires that Federal agencies evaluate projects for the potential to have significant environmental impacts. All projects occurring at TJNAF are evaluated through the preparation of Environmental Assessments (EAs) or managed according to Categorical Exclusions, and no Environmental Impact Statement was necessary. During 2022, preliminary NEPA review was initiated for the Electric Vehicle Charging Stations Installation project, the High Performance Data Facility project and the Jefferson Lab Data Center project. The Electric Vehicle Charging Stations Installation project was authorized through an approved Categorical Exclusion. NEPA compliance checklists were also completed for the High Performance Data Facility project and the Jefferson Lab Data Center project in preparation for seeking authorization that is anticipated during 2023.

## 2.1.2 AIR QUALITY & PROTECTION

TJNAF currently has no process, or associated air emissions that exceed the threshold levels that require air permitting in the State of Virginia. Internal calculations are routinely conducted to confirm this status. All non-radiological emissions remained well below reportable thresholds in 2022, and radiological emissions were far below the applicable limits. The City of Newport News has met Environmental Protection Agency (EPA) and Virginia DEQ designated pollutant limits for National Ambient Air Quality Standards (NAAQS) since 2008.

#### STRATOSPHERIC OZONE-DEPLETING SUBSTANCES (ODS)

TJNAF minimizes the use of ODSs by using safe, cost-effective, environmentally preferable alternatives where possible.



To reduce the potential for emissions of ODSs, and comply with Section 608 of the Clean Air Act's Refrigerant Recycling Rule, TJNAF utilizes EPA certified subcontractors and staff to perform all work involving ODS-containing refrigeration and air conditioning equipment on site. There is one ODS recovery machine on-site. The one remaining chlorofluorocarbon based chiller receives preventive and corrective maintenance by a qualified mechanical subcontractor to ensure optimal performance with minimal loss. An inventory of ODS containing equipment and annual usage onsite is submitted annually to the DOE.

## **GREENHOUSE GAS (GHG) EMISSIONS**

During 2022, TJNAF and DOE continued to assess GHG emissions. Efforts to understand these various emissions allowed for the development of ways to minimize them. See "Department of Energy Executive Orders" section below.

#### 2.1.3 WATER QUALITY & PROTECTION

TJNAF complies with all water quality protection requirements and performs monitoring in compliance with applicable State water quality permits. Combinations of engineering and administrative controls are utilized to maintain groundwater quality during operations. Discharges to surface water are permitted under TJNAF's Department of Environmental Quality (DEQ) Virginia Pollutant Discharge Elimination System (VPDES) Permit No. VA0089320. Outfall 001 consists of groundwater extracted from beneath Halls A, B and C; Outfall 002 consists of discharges from one of the site's cooling towers. Discharged wastewater flows to permit-authorized outfalls included in TJNAF's environmental monitoring program. Groundwater monitoring wells are sampled routinely under VPDES Permit VA0089320 to ensure that site operations do not degrade groundwater quality. All stormwater discharges are managed through structural and non-structural Best Management Practices (BMPs) in compliance with TJNAF's Municipal Separate Storm Sewer System (MS4) permit and the Virginia Stormwater Management Program (VSMP) regulations. Operational control measures include proper storage and minimizing the use of products that could pollute ground and surface water. Applicable site personnel have received training from the Virginia Department of Environmental Quality in the areas of Stormwater Management and Erosion & Sediment Control to conduct plan reviews and site inspections of all regulated land disturbances. TJNAF received initial approval from the DEQ in 2015 for the preparation of a Chesapeake Bay Total Maximum Daily Load (TMDL) Action Plan as part of Permit No. VAR040079 to meet the newly established requirements of the Virginia Stormwater Management Program (VSMP) set forth on July 1, 2014. In 2018, TJNAF received approval for a 2<sup>nd</sup> Phase update to the Chesapeake Bay TMDL Action Plan.







Figure 2 – TJNAF's Active Water Permits

PERMIT TYPE	# OF OUTFALLS	PARAMETER	# OF PERMIT EXCEEDANCES	# OF SAMPLES TAKEN	# OF COMPLIANT SAMPLES	PERCENT COMPLIANCE
Industrial Wastewater Discharge to Surface and Groundwater Quality (VPDES Permit VA0089320)	2 Outfalls (001 and 002) 16 wells*	Outfall 001 (pH, flow, temperature, Tritium, Sodium 22, Beryllium 7, Manganese 54, Gross Beta Activity);  Outfall 002 (pH, flow, temperature, Ammonia, Chlorine, Copper, Zinc, Phosphorus, Hardness);  A-ring/B-ring wells (groundwater elevation, pH, conductivity, total dissolved solids, Tritium, Sodium 22, Beryllium 7, Manganese 54, Manmade Radioactivity);  GW-15a background well/C-ring wells (groundwater elevation, pH, conductivity, total dissolved solids, Tritium, Sodium 22, Beryllium 7, Manganese 54);  Hall D wells (groundwater elevation, pH, conductivity, total dissolved solids, Tritium, Sodium 22, Beryllium 7, Manganese 54)	0	Outfall 001 (1); Outfall 002 (4); A-ring wells (8); B-ring wells (10); C-ring wells (3); GW-15a (1); Hall D wells (6)	Outfalls (5); Wells (28)	100 100
***Municipal Separate Storm Sewer System Permit (VAR-0400790)	3	NA	0	**NA	NA	100
Industrial Wastewater Discharge to Sewer  (****HRSD Permit 0117)  Groundwater Withdrawal	4	Radionuclides, pH  Flow  Temperature	0	24	24	100
(Virginia DEQ GW0047201)	1	Volume of dewatering	0	12	12	100

2022 Annual Site Environmental Report



\*TJNAF's VPDES permit includes two outfalls and the collection and reporting of radionuclide monitoring data from 16 groundwater monitoring wells located throughout the site. TJNAF applied for renewal of VPDES Permit #VA089320 with the Virginia Department of Environmental Quality (DEQ) during 2021. During 2022, TJNAF received authorization and reissuance of VA0089320 from DEQ for an additional 5 years.

\*\*The MS4 program requires TJNAF to implement a wide variety of BMPs to prevent contamination from entering the stormwater system and leaving the site. No sampling, analysis, and reporting of chemical constituents are currently required.

\*\*\*TJNAF applied for renewal of the existing MS4 permit and received authorization during 2018.

\*\*\*\*TJNAF applied for renewal of the existing HRSD permit #0117 during 2021. During 2022, TJNAF received authorization and reissuance of the permit for an additional 5 years.





## 2.1.4 CONFORMANCE WITH ENERGY INDEPENDENCE AND SECURITY ACT (EISA) SECTION 438

During 2015, TJNAF conducted a conformance assessment of the current stormwater management program as related to EISA Section 438 requirements. Applicable projects were reviewed to determine conformance status and strategies were developed for future projects.

Projects are screened through an environmental compliance checklist that includes the requirement for conformance with EISA Section 438. During 2022, projects that were screened included the Electric Vehicle Charging Stations Installation project, the High Performance Data Facility project and the Jefferson Lab Data Center project.

#### 2.1.5 FUTURE STRATEGIES FOR EISA SECTION 438 CONFORMANCE

In December of 2009, the EPA released the "Technical Guidance on Implementing the Stormwater Runoff Requirements for Federal Projects under Section 438 of the Energy Independence and Security Act". According to this guidance, conformance for future development, or redevelopment projects of >5,000 SqFt, is satisfied by implementing planning, design, construction, and maintenance strategies that achieve Option 1 – Retain the 95th percentile rainfall event to the Maximum Extent Technically Feasible (METF) from a sitewide perspective. This is accomplished through review of project design criteria to assure the following strategies have been considered:

- Apply 'runoff reduction' as the central stormwater management tool during planning stages of future development by incorporating the use of Low Impact Development (LID)/Green Infrastructure (GI) for stormwater management to the METF as mentioned above;
- Reduce clearing by preserving remaining natural areas as much as possible;
- Reduce regrading by preserving natural drainage patterns on a development site, where feasible;
- Minimize amount of imperviousness for planned development, where feasible:
- Promote runoff across natural features to reduce runoff volumes and pollutant loads.

During the conformance assessment conducted by TJNAF in 2015, it was determined that applicable projects occurring at TJNAF can conform to the technical requirements by:

• Calculating stormwater treatment requirements on a facility-wide basis, as opposed to a project/site specific level;



- The two stormwater retention ponds located on the facility have treatment storage capacity available to accommodate conformance with requirements for the remaining projects that qualify;
- Conformance for future projects may require the intentional routing of stormwater flows into the existing retention ponds for treatment.

#### 2.1.6 OTHER ENVIRONMENTAL STATUTES & EXECUTIVE ORDERS

#### **OIL POLLUTION CONTROL**

A five year review of TJNAF's Spill Prevention, Control, and Countermeasure (SPCC) Plan occurred during 2021. The plan was deemed compliant with the requirements of 40 CFR Part 112 for Oil Pollution Prevention and no technical amendments were required. The SPCC Plan describes methods to prevent, control, and/or mitigate releases of oil and other petroleum substances to the environment. The Plan also describes the proper handling, use and transport of petroleum products on-site along with proper spill containment, clean-up, and disposal of the spilled material. To ensure proper handling and spill response, all staff, working with oil, receives annual SPCC training. On-site oil inventory comprises numerous oil-containing transformers, generators, compressors, above-ground storage tanks, and mechanical equipment. TJNAF's estimated volume of oil is approximately 56,211 gallons; this includes utility-owned electrical equipment. TJNAF implements an SPCC inventory spreadsheet to allow for management of 'real-time' inventory when new oil-containing equipment is brought onsite. Adherence to the SPCC plan continued in 2021 and administrative changes were incorporated into the plan during 2022.





#### PFAS AND ADDITIONAL EMERGING CONTAMINANTS

An emerging contaminant includes chemical products that have a perceived threat to health and environment but may lack existing health standards. Emerging contaminants continue to be detected in surface waters across the United States, with the growing concern for the potential impacts on aquatic species and humans. On the forefront of these emerging contaminants is per-and polyfluoroalkyl substances (PFAS). PFAS substances have been generated through manufacturing and other industries since the 1940s that include clothing production, cookware/food packaging, and fire-fighting foams. Growing evidence shows that PFAS exposure to humans and the environment can have adverse impacts to health.

Due to the growing concern of potential impacts, there has been an increased focus on preventing and mitigating any impacts resulting from PFAS contamination. In September of 2021, DOE released information on the potential impacts of PFAS to DOE facilities. Included within this guidance was the requirement for DOE facilities to conduct surveys of their respective sites for the presence of PFAS contaminants, along with the requirement to report any releases of PFAS-containing Aqueous Film Forming Foams (AFFF) used during fire-fighting operations. In response to this, TJNAF initiated a gap analysis to identify any potential vulnerabilities onsite and any proposed program improvements. The gap analysis was completed during 2022 and is summarized in the table below:

Requirement	TJNAF Program Status	Proposed Program Improvements
DOE reporting of spills and releases of PFAS-containing AFFF	TJNAF does not have AFFF onsite or fire response; offsite fire response provided through Memorandum of Understanding (MOU) by Newport News Fire Department (NNFD)	Existing MOU with NNFD revised to incorporate reporting requirements for any use or spills of AFFF at the facility
Any site manufacturing, waste management, industrial, and/or chemical process that may generate potential release of PFAS to the environment	PFAS containing products onsite include: 1) R134a refrigerant containing 1,1,1,2-tetrafluoroethane; 2) R410a refrigerant that contains pentafluoroethane; 3) EnsolvNext degreaser that contains perfluoroisobutyl methyl ether; 4) HFE-7100 engineered fluid contains perfluorovbutyl methyl ether and perfluoroisobutyl methyl ether and perfluoroisobutyl methyl ether	JSA Environmental and FML collaboration during future purchases of substitute refrigerant blends not containing PFAS; Environmental also continue collaboration with Cryo/Engineering to minimize use of EnsolvNext and HFE-7100 through use of alternative products as feasible
Does site provide drinking water from an onsite source	TJNAF does not currently provide drinking water source;	2022 NNWW PFAS Factsheet issued in June of 2022 with



such as river, stream, lake, this is provided by offsite the following strategies: reservoir, or well; if so, do reservoir through Newport Determine PFAS you sample and test for PFAS News Water Works (NNWW); levels in drinking NNWW currently working water source with Virginia Department of Environmental Quality (DEQ) Understand treatment and Department of Health options (VDH) to assess drinking Develop strategies to water sources reduce levels of PFAS Participate in statewide screenings and assessment programs with VDH, DEQ, and U.S. Geological Survey (USGS)

In August of 2022, DOE issued the PFAS Strategic Roadmap: DOE Commitments to Action 2022-2025 that outlines the DOE's goals, objectives and planned actions for managing PFAS at DOE facilities. The PFAS Roadmap describes 4 Departmental Pillars and Goals for managing PFAS: Understand, Management & Protect, Advance Solutions, and Communicate & Collaborate.



In October of 2022, DOE released the *Initial Assessment on Per- and Polyfluoroalkyl Substances (PFAS) at Department of Energy Sites* that summarized the DOE's known uses and releases of PFAS.

In December of 2022, TJNAF prepared the PFAS Implementation Plan that describes the TJNAF's strategies for implementing the 4 Departmental Pillars and Goals for managing PFAS at the TJNAF.



## 2.1.7 DOE O 436.1 AND E.O. 13834 – SITE SUSTAINABILITY PLAN



The purpose of DOE Order 436.1 is to "....Provide requirements and responsibilities for managing sustainability within the DOE to 1) ensure the [DOE] carries out its missions in a sustainable manner that addresses national energy security and global environmental challenges, and advances sustainable, efficient and reliable energy for the future, 2) institute wholesale cultural change to factor sustainability and GHG reductions into all DOE corporate management decisions, and 3) ensure DOE achieves the sustainability goals established in its Strategic Sustainability Performance Plan pursuant to applicable laws, regulations and Executive Orders, related performance scorecards, and sustainability initiatives."

TJNAF satisfies this Order's requirements through the implementation of its EMS (see Section 3 – Environmental Management System below) and Site Sustainability Plan, summarized in *Figure 3 below*.

In 2022, TJNAF updated its Site Sustainability Plan. This plan addressed each specific goal in the DOE 0 436.1, assessed performance status, and established planned actions and schedules for meeting them. *Figure 3* summarizes major 2022 activities associated with the plan.

Figure 3 – TINAF's Sustainability Goal Performance

DOE Goal	Performance Status	Plans and Projected Performance
Energy Management		
Reduce energy use intensity (Btu per gross square foot) in goal-subject buildings	10.8% reduction from FY 2015 baseline.4.8% increase from FY 2021 due to increased onsite	Identify and implement energy conservation measures to reduce energy intensity by roughly 3% per

2022 Annual Site Environmental Report



	workforce presence	year until FY25
EISA Section 432 continuous (4 year cycle) energy and water evaluations	Awarded task order to conduct energy audits in 21 facilities (634,557 SF)	Complete energy audits awarded in FY22.Continue energy audits meeting the 4-year cycle
Meter all individual buildings for electricity, natural gas, steam, and water, where cost-effective and appropriate	28 new electric smart meters were added in FY22	Continue maintaining and expanding metering installations to comply with Energy Act of 2020
DOE Goal	Performance Status	Plans and Projected Performance
Water Management		
Reduce potable water use intensity (Gal per gross sq. ft.).  Reduce non-potable freshwater consumption (gal) for industrial, landscaping, and agricultural	41.2% increase from FY 2007 baseline.71.6% increase from FY 2021 due to increased accelerator operations	Implement a storm water reuse project to reduce potable water consumption by 50 million gallons annually to combat an expected increase in consumption due to mission critical tasks
DOE Goal	Performance Status	Plans and Projected Performance
DOE Goal  Waste Management	Performance Status	Plans and Projected Performance
	Performance Status  64.8% of waste diverted from the landfill.9.9% decrease in diverted waste from FY 2021	Plans and Projected Performance  Continue to seek new materials to divert to improve the existing process
Waste Management  Reduce non-hazardous solid waste sent offsite to treatment and	64.8% of waste diverted from the landfill.9.9% decrease in diverted	Continue to seek new materials to
Waste Management  Reduce non-hazardous solid waste sent offsite to treatment and disposal facilities.  Reduce construction and demolition waste materials and debris sent offsite to treatment	64.8% of waste diverted from the landfill.9.9% decrease in diverted waste from FY 2021  84.9% of construction and demolition waste diverted from landfill.15.1% decrease in construction and demolition waste diverted from landfill from FY	Continue to seek new materials to divert to improve the existing process  Continue to seek new materials to
Waste Management  Reduce non-hazardous solid waste sent offsite to treatment and disposal facilities.  Reduce construction and demolition waste materials and debris sent offsite to treatment and disposal facilities.	64.8% of waste diverted from the landfill.9.9% decrease in diverted waste from FY 2021  84.9% of construction and demolition waste diverted from landfill.15.1% decrease in construction and demolition waste diverted from landfill from FY 2021	Continue to seek new materials to divert to improve the existing process  Continue to seek new materials to divert to improve the existing process
Waste Management  Reduce non-hazardous solid waste sent offsite to treatment and disposal facilities.  Reduce construction and demolition waste materials and debris sent offsite to treatment and disposal facilities.  DOE Goal	64.8% of waste diverted from the landfill.9.9% decrease in diverted waste from FY 2021  84.9% of construction and demolition waste diverted from landfill.15.1% decrease in construction and demolition waste diverted from landfill from FY 2021	Continue to seek new materials to divert to improve the existing process  Continue to seek new materials to divert to improve the existing process



consumption	alternative fuel consumption relative to FY 2005 baseline	alternative fuel
Acquire alternative fuel and electric vehicles	71% of all fleet vehicles are Hybrid Electric Vehicles (HEVs), Flex Fuel, or use alternative fuel, such as E-85. Contract awarded in FY22 to install 24 Level 2 charging ports for electric vehicles	Begin replacement of light-duty vehicle leases with electric vehicles to comply with Executive Order 14057
DOE Goal	Performance Status	Plans and Projected Performance
Clean and Renewable Energy		
Increase consumption of clean and renewable electric energy	Clean and renewable electric energy consumed at TJNAF (purchased in the form of renewable energy credits [RECs]) accounted for 24.6% of overall energy consumption	Continue to identify potential on-site renewable energy projects, such as a PV system, and purchasing RECs in the interim
Increase consumption of clean and renewable non-electric thermal energy	Clean and renewable non-electric thermal energy consumed at TJNAF (including bonuses) accounted for 14.1% of overall energy consumption.	Continue to investigate cost- effective renewable energy opportunities, such as geothermal and solar thermal applications on new construction
DOE Goal	Performance Status	Plans and Projected Performance
Sustainable Buildings		
Increase the number of owned buildings that are compliant with the Guiding Principles for Sustainable Buildings	22% of buildings (by building count) comply with the Guiding Principles.33.82% of buildings (by GSF) comply with the Guiding Principles	Document and confirm compliance for newly constructed and renovated buildings. Perform building assessments to determine potential opportunities for existing buildings to meet Guiding Principle requirements where cost effective
DOE Goal	Performance Status	Plans and Projected Performance
Acquisition and Procurement		
Promote sustainable acquisition and procurement to the maximum extent practicable, ensuring all sustainability clauses are included as appropriate	100% of all applicable contracts contain sustainability clauses	Continue to seek opportunities to include sustainability clauses in contracts. Continue to purchase biobased materials when appropriate



DOE Goal	Performance Status	Plans and Projected Performance		
Efficiency & Conservation Measure Investments				
Implement life-cycle cost effective efficiency and conservation measures with appropriated funds and/or performance contracts	Completed site mechanical upgrades resulting in 1MW of electricity savings and 100K gallons/yr. of water savings	Pursue the opportunity to award a performance contract to implement additional energy and conservation measures.  Investigate and implement costeffective measures across TJNAF'S campus to comply with the Energy Act 2020 ECM mandate		
DOE Goal	Performance Status	Plans and Projected Performance		
Electronic Stewardship & Data Ce	nters			
Electronics stewardship from acquisition, operations, to endof life	98.9% of all eligible electronics purchases are environmentally sustainable.100% of all eligible monitors, laptops, and PCs actively use power management features.100% of all eligible	Continue to implement power savings and duplex printing across all eligible devices.  Continue to recycle and dispose of		
	printers actively use duplex printing.100% of electronics are reused or recycled	electronics through certified recyclers.  Continue to purchase environmentally sustainable electronics when possible		
Increase energy and water efficiency in high-performance computing and data centers	Data Center PUE of 1.26	Continue to improve efficiency of power and cooling equipment in current and any future data center expansion projects		
DOE Goal	Performance Status	Plans and Projected Performance		
Adaptation & Resilience				
Implement climate adaptation and resilience measures	Completed inaugural Vulnerability Assessment and Resiliency Plan (VARP)	Identify opportunities to refine scope and cost of recommended resiliency measures identified in the VARP and seek funding mechanisms to reach implementation		
DOE Goal	Performance Status	Plans and Projected Performance		
Multiple Categories				



Reduce Scope 1 & 2 greenhouse gas emissions	74.3% reduction relative to FY 2008 baseline14.4% increase relative to FY 2021	Continue to identify opportunities to reduce facility energy consumption and non- fleet vehicle and equipment fuel consumption. Identify and implement opportunities to prevent and reduce fugitive emissions
Reduce Scope 3 greenhouse gas emissions	67.0% reduction relative to FY 2008 baseline. 123.3% increase relative to FY 2021	Revamp sustainability awareness at a laboratory level through the use of a newly designed website and cross-departmental communication. Continue to utilize teleworking when applicable to decrease employee commute mileage and emissions. Reduce travel by attending events virtually whenever feasible

## 2.1.8 REDUCTIONS IN THE GENERATION AND/OR TOXICITY OF HAZARDOUS WASTE THROUGH POLLUTION PREVENTION

In 2022, TJNAF continued to incorporate waste minimization and pollution prevention evaluations to site activities during early planning phases. Opportunities to reduce waste generation were identified and implemented across the facility, notable activities include:

- Donating materials and supplies to local schools.
- Recycling over 72 tons of scrap metals.
- Re-use of on-site concrete construction debris.
- Re-utilizing equipment that was excessed from completed projects.









## 2.1.9 REDUCTION OR ELIMINATION OF ACQUISTION OF TOXIC AND HAZARDOUS CHEMICALS AND MATERIALS

Purchase requests for hazardous materials are approved by TJNAF's ES&H staff to ensure that the most environmentally preferable products are acquired and used.

#### 2.1.10 ENVIRONMENTALLY PREFERABLE PURCHASING

TJNAF promotes the purchasing of DOE-Priority Products through the Greenbuy Program and provides ready access to recycled content/remanufactured products. Facilities Management and Logistics explores opportunities to find vendors that recycle items no longer needed for operations.

In 2022, TJNAF was awarded a DOE Gold GreenBuy Award from the Department of Energy's Office of Sustainable Environmental Stewardship for meeting leadership goals for 11 priority products in 6 different categories. TJNAF achieved the Gold level award for the sixth consecutive year, which also earned the Facility with the GreenBuy Superior Award.

#### 2.1.11 ELECTRONIC STEWARDSHIP

TJNAF utilizes the EPA's Electronic Product Environmental Assessment Tool (EPEAT) when selecting energy efficient desktop/laptop computers and computer monitors, photocopies, televisions, printers, fax machines, tablets and scanners. The facility tracks the purchase of this type of equipment. Energy savings, based on the rated efficiencies of the equipment, can then be calculated and reported. The EPEAT Purchase Awards program honors organizations showing leadership in the procurement of sustainable products. Each star is awarded to an organization for each category in which eligibility requirements are met. During 2022, approximately 98.9% of eligible products were compliant with EPEAT (bronze, silver, or gold) registration requirements. A central power management system is utilized for desktop computers, laptops, and monitors that can hibernate without impacting Facility operations. Printers are managed with default settings for printing duplex copies in black and white. Power management settings on printers and copiers are set to sleep mode when idle for specific amount of time.



#### 2.1.12 RECYCLING PRACTICES

Recycling is standard practice for TJNAF. Recycling containers are featured in every office, conference, and break room. TJNAF staff, users, and subcontractors also utilize facility-wide office product recycling centers. These collect: aluminum cans, small batteries, cardboard, printer cartridges, paper wastes, telephone books, and plastic and glass bottles.

In 2022, with construction debris, scrap metal, and automatic data processing equipment included, approximately 177.9 tons of material was recycled. TJNAF has an extensive recycling program that resulted in the recycling of 70.1% of the overall waste generated on site (177.9 tons of material) in 2022.

## 2.1.13 RESOURCE CONSERVATION & RECOVERY ACT (RCRA)

RCRA promotes the protection of health, the environment, and conservation of valuable material and energy resources. As a "Small Quantity Generator (SQG)," TJNAF generates less than 1000 kilograms (kg) of hazardous waste per month (but more than 100 kg). In 2022, approximately 1,809.40 kg of RCRA hazardous waste was generated. TJNAF does not store (outside of SQG allowed quantities/time limits), treat, transport, or dispose of RCRA-regulated waste on site. All RCRA wastes are disposed through licensed wastehandling transport and disposal facilities.

The two largest-volume hazardous wastes generated in 2022 were copper electropolish rinsewater and acid mixtures, used for cavity and component processing.

# 2.1.14 EMERGENCY PLANNING AND COMMUNITY RIGHT-TO-KNOW ACT (EPCRA)

Under EPCRA, as aligned with the Superfund Amendments and Reauthorization Act (SARA), TJNAF provides hazardous material data (characteristics, quantities, and storage locations) to local entities for planning purposes so they can prepare to provide adequate chemical and other emergency response services.

TJNAF meets applicable reporting requirements, such as toxic chemical usage and environmental releases, as required. See Figure 4 below.



Figure 4 – Status of EPCRA Reporting in 2022

EPCRA Section	Description of Reporting	Status
EPCRA § 302-303	Planning Notification	Completed
EPCRA § 304	EHS Release Notification	Not Required (No releases occurred)
EPCRA § 311-312	Safety Data Sheets/Chemical Inventory	Completed
EPCRA § 313	Toxic Release Inventory Reporting	Not Required (No reporting thresholds exceeded)

#### 2.1.15 ENVIRONMENTAL RESTORATION & WASTE MANAGEMENT

Waste streams at TJNAF include Resource Conservation and Recovery Act (RCRA) hazardous waste, non-hazardous solid waste, universal waste, used oil, non-RCRA low-level radioactive waste (LLW), mixed RCRA-LLW (MLLW), and medical wastes. In 2022, TJNAF conducted waste management activities in accordance with applicable standards and requirements. No environmental restoration activities were required under the Comprehensive Environmental Response, Compensation, and Liability Act.

#### 2.1.16 OTHER WASTES

Other wastes generated at TJNAF include wastewater discharges to sanitary sewer, non-hazardous solid waste from construction/maintenance activities and office waste bins. The vast majority of this waste is non-hazardous solid, consisting of routine office trash and construction debris. TJNAF has an extensive recycling program that resulted in the recycling of 70.1% of the overall waste generated on site (177.9 tons of material) in 2022.

LLW is generated and managed in accordance with DOE Order 435.1 – Radioactive Waste Management. Radioactive waste is disposed of at a licensed commercial facility, and is generally shipped to the facility in 25 cubic yard containers. There were no shipments of LLW conducted in 2022.

Only a minor amount of medical waste was generated by TJNAF's on-site clinic in 2022. Its disposal was in accordance with all applicable regulations.



#### 2.1.17 RELEVANT DEMOGRAPHIC INFORMATION

TJNAF is a world-class research facility. It attracts both resident and visiting physicists, and other scientists from around the world. In 2022, approximately 758 full-time physicists, engineers, technicians, and support staff worked at TJNAF and more than 1,694 academic and industrial researchers, from across the United States and approximately 37 countries and 277 institutions, participated in scientific collaborations.

Each year, research conducted at TJNAF produces more than one-third of all Nuclear Physics PhDs awarded in the United States.

### 2.1.18 FEDERAL INSECTICIDE, FUNGICIDE, & RODENTICIDE ACT (FIFRA)

FIFRA applies to the storage and use of herbicides and pesticides. Use of these substances has environmental implications, especially where water quality is concerned. Consequently, only subcontractors who have completed the certification program administered by the Commonwealth of Virginia perform the application of herbicides and pesticides at TJNAF.

In order to minimize the chances of herbicides and pesticides washing into local stormwater channels, TJNAF requires that there be no outdoor application of these compounds when rain is expected; no industrial-strength herbicides or pesticides are stored or disposed of on TJNAF property; and only small amounts are allowed to be mixed on site.

### 2.2 UNPLANNED RELEASES

During 2022, TJNAF ES&H staff continued to provide environmental guidance on spill prevention strategies to incorporate during activities occurring at the facility. Environmental guidance was provided to project managers during the initial planning phases of projects in order to identify potential contaminant sources along with providing strategies for pollution prevention during activities. Oil worker training and chemical safety training was also provided to applicable staff in order to update knowledge of spill prevention and the control of releases that may occur onsite. TJNAF ES&H continued to document all spills and releases onsite in the effort to identify any potential trends that could lead to potential improvements in spill prevention measures.

The following list summarizes the unplanned releases that occurred onsite during 2022:

#### May 27, 2022

JSA staff responded to a small fuel leak from a personal vehicle located in the parking lot adjacent to Building 52 (Environmental, Safety and Health) in the central portion of the campus. JSA staff

2022 Annual Site Environmental Report



immediately responded to the leak by removing the spilled contents located on the paved parking lot surface and applying absorbent materials. The vehicle was removed from the site for proper repairs. All materials discharged from the release were contained to the immediate area and did not migrate offsite.

### August 5, 2022

JSA staff responded to a small leak associated with an underground chilled water line located in the landscaping adjacent to northern side of Building 55 (Technology and Engineering Development) in the central portion of the campus. JSA staff immediately responded to the leak by excavating down to the underground pipe location to pump out the spilled contents. The Hampton Roads Sanitation District (HRSD) provided authorization to discharge the spill materials and the remaining contents within the pipeline into the sanitary sewer for proper disposal following proper analysis and coordination with HRSD. All materials discharged from the release were contained to the immediate area and did not migrate offsite.

#### September 4, 2022

JSA staff responded to a small fuel leak from a personal vehicle located in the parking lot adjacent to Building 52 (Environmental, Safety and Health) in the central portion of the campus. JSA staff immediately responded to the leak by removing the spilled contents located on the paved parking lot surface and applying absorbent materials. The vehicle was removed from the site for proper repairs. All materials discharged from the release were contained to the immediate area and did not migrate offsite.

## 2.3 SUMMARY OF PERMITS

TJNAF held four active environmental permits in 2022:

Permit Number	Permit Type
GW0047201	Groundwater withdrawal
VA0089320	Industrial Wastewater to Surface – Groundwater Quality
VAR040079	Municipal Separate Storm-Sewer System (MS4)
HRSD 0117	Industrial Wastewater to Sanitary Sewer

Figure 5 – Environmental Permits in 2022

During 2018, TJNAF received a five year extension of the existing MS4 Permit (VAR040079). There were no major changes to the permit, with the exception of new Best Management Practices implemented within the Minimum Control Measures section of the Permit. During May of 2022, TJNAF received a five year extension of the existing Virginia Pollution Discharge Elimination System 2022 Annual Site Environmental Report



(VPDES) permit VA0089320. During March of 2022, TJNAF received a five year extension of the Hampton Roads Sanitation District (HRSD) permit #0117.

## 2.4 RADIATION PROTECTION

All TJNAF activities in 2022 were in full compliance with applicable limits for occupational and environmental radiation protection. See Section 4.0 – Environmental Radiological Protection Program and Dose Assessment below.

## 2.5 ENVIRONMENTAL OVERSIGHT

TJNAF's exemplary environmental performance is due to the constant attention it receives from all parties involved in facility operations. The DOE Site Office, JSA, subcontractors, and various Commonwealth and local authorities provide continuous oversight of the Facility's environmental program. This includes routine inspections of construction projects, the MS4 System through Illicit Discharge Detection & Elimination (IDDE) inspections (12 monthly inspections in 2022), routine observations of effluent discharge locations for the sanitary sewer system (12 inspections and monitoring in 2022), waste storage inspections (50 RCRA CAA inspections; 12 RCRA SAA inspections), MS4 High-priority Areas (12 monthly inspections in 2022) and review of other potential contaminant sources.

Self-assessments, inspections, and work observations are utilized to measure program effectiveness.





## 3 ENVIRONMENTAL MANAGEMENT SYSTEM

#### 3.1 ENVIRONMENTAL OPERATING EXPERIENCE

TJNAF's Environmental Management System (EMS) is designed to:

- Identify facility activities with the potential for environmental impacts.
- Mitigate and otherwise manage the impacts of these activities.
- Maintain compliance with applicable environmental protection requirements.
- Promote the long-term stewardship of the Facility's and our neighbors' natural resources.
- Encourage understanding and promote dialogue with interested parties.
- Assess performance, implement corrective actions where needed, and ensure continual improvement.

TJNAF has invested in a multi-dimensional process to assure that its staff and contractors understand the potential impacts (both positive and negative) of their work on the environment and have the tools and training necessary to minimize the negative ones and maximize the positive ones.

As our compliance history and awards demonstrate, that on-going process has been successful.

Because EMS is about continuous improvement, a cross-cutting team of engineers, and other professionals was assembled to form the TJNAF EMS Green Team that meets routinely to review progress, identify issues, and brainstorm possible solutions to better the system. The EMS Green Team reviews the previous year's EMS performance, discusses changes to facility operations, how these would affect the environment, and determines where the facility should focus its improvement activities. This analysis is reviewed by organizational leadership and identifies major focus areas (Objectives) as well as specific projects to support each focus area (Success Metrics).



TJNAF EMS Green Team gathered for Earth Day 2022 site-wide cleanup



Figure 6 below summarizes the Objectives for 2022.


EMS Objective	Success Metric(s)	Status
OBJECTIVE 1  Energy Usage and Emissions: Public Outreach multimedia through preparation of poster or article on sustainability initiatives	Prepared posters and publication of article on sustainability initiatives.	Accomplished
OBJECTIVE 2  Water Usage and Discharge: Utilizing the specific Turtle diagram for this process, conduct follow-up field audit of contributing processes to General Infrastructure: Cooling Tower	Conducted field audit of contributing processes with system owner such as: BMPs practiced, routine maintenance schedule. Identify any opportunities for continuous improvement.	Accomplished
OBJECTIVE 3  Hazardous/Toxic Materials Management: Update Hazardous Waste Management Program procedure to include guidance on mixed waste through coordination with Radiation Control	Successfully upgraded hazardous waste management program procedure to include guidance on management of mixed waste.	Accomplished
OBJECTIVE 4  Ionizing Radiation Production Management: ESH/RadCon collaboration to prepare Groundwater Management Plan as required for new VPDES Permit VA0089320	Worked with Radiation Control Group to prepare VPDES Groundwater Quality Management Plan.	Accomplished
OBJECTIVE 5  Land Disturbance and Development: JSA Environmental renewal of DEQ Stormwater Management and Erosion & Sediment Control State certifications for Combined Administration (inspection, plan review, program administration) during 2022	JSA Environmental successfully obtained renewal of DEQ State certifications as Combined Administrator for Stormwater Management and Erosion & Sediment Control programs.	Accomplished
OBJECTIVE 6  Purchase and Fabrication of Equipment: Purchase of parts and services that comply with DOE GreenBuy standards	Successfully purchased parts and services compliant with the DOE GreenBuy standards.	Accomplished

<sup>\*</sup>Excerpts taken from the CY2022 Environmental Management System Objectives Implementation Summary.



### 3.2 ACCOMPLISHMENTS, AWARDS & RECOGNITION

TJNAF was awarded with a DOE Gold GreenBuy Award in 2022 from the Department of Energy's Office of Sustainable Environmental Stewardship for meeting leadership goals for 11 priority products in 6 different categories.





### 3.3 ENVIRONMENTAL PERFORMANCE MEASUREMENT

An existing program on <u>www.FedCenter.gov</u> allows Federal agencies to measure EMS performance using metrics developed to gauge the maturity and health of environmental programs, based on the requirements of the ISO 14001 standard. In 2022, TJNAF's EMS received the highest score.





# 4 ENVIRONMENTAL RADIOLOGICAL PROTECTION PROGRAM AND DOSE ASSESSMENT

#### 4.1 RADIOLOGICAL DISCHARGES & DOSES

#### 4.1.1 RADIATION IN THE ENVIRONMENT

People are exposed to radiation constantly:

- Cosmic radiation from extraterrestrial sources:
- Terrestrial radiation from naturally-occurring elements in the earth's crust;
   and
- Man-made sources of radiation, notably from medical procedures.

Radiation exposure or "dose" is quantified in units of *rem* (roentgen equivalent man), and may be expressed as an individual dose or average amounts among groups or populations. Usually the millirem (mrem) is used to express the small doses associated with occupational and environmental exposure (1 mrem is 1/1000 of a rem). The SI unit in which dose is expressed is the *sievert* or millisievert (mSv). A sievert is equal to 100 rems, so 1 mSv is equal to 100 mrem.

Figure 7 – Comparison of Sources of Radiation Exposure shows the relative significance of various sources of radiation exposure to the average member of the public. According to the National Council on Radiation Protection and Measurements, as of 2006, the average individual radiation exposure in the U.S. from all sources now totals about 620 mrem per year, up from an estimated 360 mrem in the early 1980's. The increase can be attributed to medical uses of radiation.



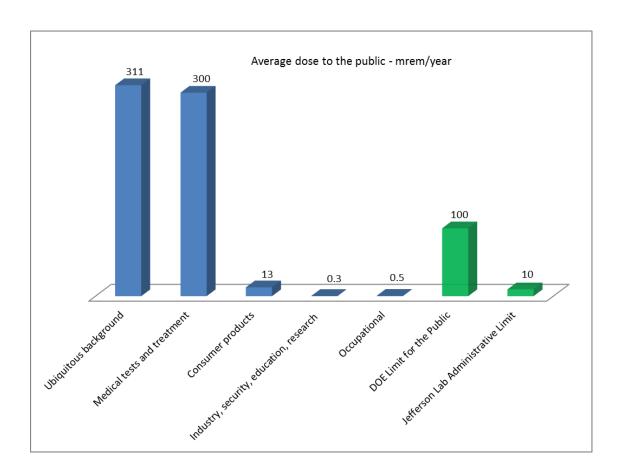


Figure 7 – Comparison of Sources of Radiation Exposure

The DOE limits the potential dose to the public that is attributable to DOE facility operations to 100 mrem per year. TJNAF has established an Alert Level of 10 mrem, either measured or estimated, for protection of the general public.

#### 4.1.2 RADIATION EXPOSURE PATHWAYS AT TJNAF

Two broadly-defined sources of potential radiation exposure exist at the facility: *direct* (or "prompt") radiation and induced radioactivity. Both types are produced during accelerator operations, but direct radiation has a potential impact only within close proximity to an operating accelerator on the site. Accelerator operation (i.e., running an electron beam) produces significant levels of direct radiation within the accelerator enclosure. This radiation is produced within the beam enclosure and its production stops when an accelerator is turned off. Almost all direct radiation is absorbed by



extensive shielding, which is an integral part of accelerator design. Any possible exposure to this radiation decreases rapidly with distance from the accelerators, and is extremely small at the site boundary.

TJNAF has an extensive radiation monitoring network in and around the accelerator. There are approximately 50 active, real-time radiation monitors and a series of passive integrating detectors deployed around the accelerator site. Among these, eight monitors collected direct radiation data around the site boundary in 2022. These monitoring stations are equipped with specialized detection devices, optimized for measuring radiation at close to background levels.

In addition to prompt radiation, the interaction of the accelerator beam with matter can cause the formation of radioactive materials through activation of matter (*induced radioactivity*). The beam lines, magnets, beam line components, targets, detectors, other experimental area equipment, and the energy dissipating devices (beam dumps) used to contain the beam's energy, may become activated. Cooling water, lubricants, and air in the beam enclosure may also become activated. Strict controls limit possible radiation exposure from these activated items and materials.

All materials with potential for transferable contamination or volumetric induced radioactivity are monitored for radioactivity prior to being released from local control. TJNAF adheres to DOE approved limits for surface contamination, and induced volumetric radioactivity.

Controls are in place to minimize exposure from both direct and induced radiation to facility personnel, the environment, and the public. Access to the accelerator site and to areas containing radioactive material is strictly limited. Fencing, safety interlocks, signs, training, and other engineered and administrative controls prevent inadvertent or unnecessary exposures to direct radiation and induced radioactivity.

The largest potential source of environmental impact of a radiological nature at TJNAF is the operation of the CEBAF accelerator. A reasonable proxy for the overall environmental radiological impacts of operating the CEBAF accelerator is the beam power delivered to experimental halls. Halls A and C receive by far the greatest fraction of beam power. The table below depicts the approximate total beam power delivered to these two halls since 2017. The impact of this beam delivery is reflected in the historical data presented in the following sections.

#### Beam Power Delivered to Halls A and C

Calendar Year	Beam Power (MW-hr)
2017	16
2018	1025




2019	481
2020	586
2021	577
2022	964

#### 4.1.3 MONITORING OF POTENTIALLY ACTIVATED WASTEWATER

Water that could potentially become activated is sampled, analyzed, and discharged under HRSD Permit No. 0117 and VPDES Permit No. VA0089320. These wastewaters can include:

- CEBAF accelerator enclosure and experimental hall floor drainage
- Beam dump and target cooling water
- Environmental samples, once analyzed
- Groundwater extracted from beneath Halls A, B, and C



Hall A Beam Line to Beam Dump toward Right

The potential radiological constituents of TJNAF's wastewater discharge to HRSD in 2022 (see Figure 8 – Radioactive Discharges to HRSD, 2022) totaled 0.0072 curies (Ci) of tritium (versus a limit of 5 Ci) and 0.000684 Ci of total gamma-emitters (limit = 1 Ci). These values represent over-estimates since sample data yielding a zero or negative result (statistically expected for some samples with no radioactivity) are replaced with the minimum detectable activity value for the analysis.



Radioactive Discharges to HRSD, 2022 5.0E+00 4.0E+00 3.0E+00 2.0E+00 1.0E+00 0.0E+00 Tritium Discharged Tritium Permitted Gamma-Emitters Gamma-Emitters Discharged Permitted Curies 7.20E-03 6.84E-04

Figure 8 - Radioactive Discharges to HRSD, 2022

Figure 8A - Five Year Summary of Radioactive Discharges to HRSD

	F	ive Year Summa	ry of Radioactive	Discharges to HR	SD
Year	Unit	Tritium Discharged	Tritium Permitted	Gamma-Emitters Discharged	Gamma-Emitters Permitted
2022	Curies	7.20E-03	5	6.84E-04	1
2021	Curies	8.59E-2	5	8.99E-5	1
2020	Curies	2.62E-03	5	8.78E-07	1
2019	Curies	3.58E-01	5	4.92E-04	1
2018	Curies	8.28E-02	5	2.44E-04	1

DOE regulates radiological wastewater effluents under DOE Order 458.1. The Order requires wastewater treatment to reduce radioactivity content using the best available technology (BAT) at specified concentration thresholds, in keeping with the ALARA (As Low As Reasonably Achievable) principle. Average discharge concentrations in 2022 remained a small fraction of the BAT treatment threshold.

#### 4.1.4 AIRBORNE RADIONUCLIDES

Essentially all airborne radionuclide emissions from the facility are the result of the release of air from accelerator enclosure vaults containing activation products resulting from beam interactions with the air. The interaction of the beam with air produces



short-lived radionuclides such as Oxygen-15, Nitrogen-13, and Carbon-11, and smaller amounts of the longer-lived Hydrogen-3 (tritium). Measurable quantities of airborne radionuclide production (and emission) occur almost exclusively in the CEBAF accelerator at experimental Halls A and C and the beam switchyard portion of the accelerator. Other areas of CEBAF and the LERF contribute only a very small amount to the total emissions. See Figure 9 – Atmospheric Discharges of Radionuclides, 2022 below for a summary of estimated atmospheric releases from TJNAF in 2022.

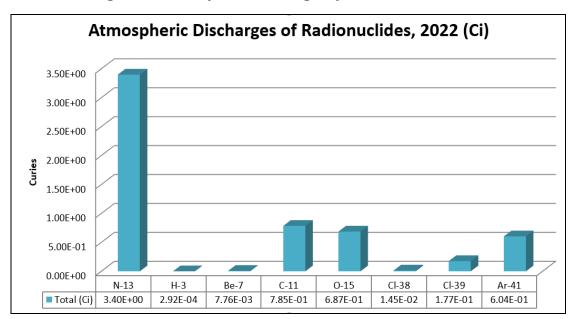


Figure 9 – Atmospheric Discharges of Radionuclides, 2022

Figure 9A – Five Year Summary of Atmospheric Discharges of Radionuclides

		Five Yea	r Summary	of Atmosph	eric Dischar	ges of Radio	nuclides		
Year	Unit	N-13	Н-3	Be-7	C-11	0-15	Cl-38	Cl-39	Ar-41
2022	Curies	3.40E+00	2.92E-04	7.76E-03	7.85E-01	6.87E-01	1.45E-02	1.77E-01	6.04E-01
2021	Curies	1.63E+00	1.69E-04	4.53E-03	4.25E-01	2.12E-01	6.58E-03	8.08E-02	3.67E-01
2020	Curies	3.16E+00	2.08E-04	5.34E-03	6.26E-01	9.92E-01	1.50E-02	1.84E-01	3.71E-01
2019	Curies	6.75E+00	2.61E-04	6.54E-03	9.58E-01	2.60E+00	3.14E-01	3.82E-01	3.07E-01
2018	Curies	6.58E+00	1.31E-01	9.20E-03	1.16E+00	2.07E-00	2.91E-02	2.63E-01	6.46E-01

Compliance with EPA regulations (40CFR61) requires TJNAF to determine the potential for the maximum exposure to this radioactivity by a member of the public. Annual calculations using an EPA-approved computer model (CAP-88 PC, Ver. 4), show that



TJNAF's operational emissions remain several orders of magnitude lower than the EPA's 10 mrem/year dose limit for a member of the general public. The calculated 2022 dose to the Maximum Exposed Individual (MEI) among members of the public was 0.0131 mrem/year due to airborne releases. The location of the MEI was approximately 175 meters south-southeast of the CEBAF accelerator, in the Oyster Point office park. This MEI dose represents a very conservative estimate, as the population in the office park would be expected to occupy their location for only 40 hours/week. CAP88-PC does not distinguish between commercial or residential (up to 24 hour/day) presence.

#### 4.1.5 DIRECT RADIATION MONITORING

Active (real-time) radiation measurement devices installed along the accelerator site boundary continued to be used to measure dose from direct radiation attributable to facility operations. Figure 11 shows the approximate locations of the Radiation Boundary Monitors (RBMs) that measure and log radiological information, along with the groundwater monitoring well network.

Figure 10 – Direct Radiation Dose at Site Boundary, 2022 displays the radiation doses in mrem at the detectors that saw the largest dose from accelerator operations in 2022 (RBM-3). This dose represents direct radiation exposure that would be experienced at the actual on-site boundary monitor location during accelerator operations. Note that the boundary dose shown is the total cumulative dose for the year. This does not, however, represent an estimate of the potential dose to a member of the public; under any credible scenario, that dose would be a small fraction of this amount.

Figure 10 – Direct Radiation Dose at Site Boundary, 2022

Period	Neutron (mrem)	Gamma (mrem)	Total (mrem)
CY2022	2.41	1.22	3.63



Figure 10A – Five Year Summary of Direct Radiation Dose at Site Boundary

Fiv	Five Year Summary of Direct Radiation Dose at Site Boundary			
Period	Neutron (mrem)	Gamma (mrem)	Total (mrem)	
2022	2.41	1.22	3.63	
2021	1.07	0.29	1.36	
2020	1.30	0.25	1.55	
2019	2.45	0.50	2.95	
2018	1.10	0.28	1.38	

The measured dose in 2022 is approximately 36% of the Facility's design goal of 10 mrem/year (one-tenth of the DOE dose limit). See <u>Potential Dose to the Public and to Biota</u> for estimates of potential doses to the public.



A-ring **B-ring** C-ring D-ring Background GW-31 GW-20 GW-3 GW-2 GW-15a GW-21 GW-24 GW-28 GW-32 GW-22 GW-25 GW-29 GW-33 GW-34 GW-26 GW-27 0 Legend

Figure 11 – Radiation Boundary Monitors and Groundwater Monitoring Wells

#### 4.1.6 GROUNDWATER MONITORING

The underground CEBAF and associated experimental end stations lie in the Yorktown Formation. Groundwater occurs site-wide at a depth of approximately 3 to 25 feet below ground surface.

Under VPDES Permit No.VA0089320, TJNAF monitors groundwater that is pumped from around the experimental halls and is discharged through Outfall 001 to the surface. The vast majority of the surface water leaving the site flows to the Big Bethel Reservoir via Brick Kiln Creek; with a smaller amount going to the lower James River.

In 2022, sixteen wells (*See Figure 11 – Radiation Boundary Monitors and Groundwater Monitoring Wells*) were routinely monitored for radioactivity, using EPA or other approved sampling and analysis protocols. Wells are designated as A-ring, B-ring, C-ring, Hall D, or background. A-ring wells, located closest to the accelerator, are most



likely to show the effects of soil and groundwater activation. B-ring wells are located further from potential sources of activation. Both A-ring and B-ring wells are sampled semi-annually. C-ring wells, positioned to represent conditions near the property boundaries, are sampled annually, along with the background well. Monitoring of Hall D wells were conducted on a semiannual basis.

Groundwater samples are analyzed for H-3 (tritium), Be-7 (beryllium 7), Mn-54 (manganese 54), and Na-22 (sodium 22). The VPDES permit specifies limits for radioactivity in the wells based on their location with respect to the accelerators. No accelerator-related radionuclides were detected in the groundwater and no permit exceedances occurred in 2022.

#### 4.1.7 OTHER ENVIRONMENTAL SURVELLIENCE

TJNAF routinely collects environmental samples not required by any regulation or permit. Sediments from storm drainage channels and soils in areas that could potentially be affected (by contaminated runoff or storage and handling of radioactive materials) are sampled at a variety of locations on a location-specific frequency. Results of sampling continue to show that no significant radioactivity is being released to the environment through these pathways.

# 4.2 CLEARANCE OF PROPERTY CONTAINING RESIDUAL RADIOACTIVE MATERIAL

TJNAF does not release to the public any residual radioactive material, such as contaminated concrete or soil, so there are no resulting dose impacts to the public. The Facility has developed a process to determine if potentially radioactive materials are to be managed as material containing residual radioactivity or as non-radioactive. All potentially activated or contaminated material and equipment is monitored prior to release from control. The program involves many hundreds of radiological surveys annually.

TJNAF adheres to DOE limits for radioactive surface contamination (although little material with surface contamination is generated here). DOE Order 458.1 does not prescribe a specific limit for release of volumetrically-activated materials; therefore, the Facility has adopted methods and procedures that ensure equipment and materials being released contain no volumetric radioactivity distinguishable from background. Materials with potential for internal contamination or volumetric radioactivity that cannot be reliably assessed are treated as radioactive materials and are not released to the public.



Figure 12 – General Process for Materials Classification - summarizes TJNAF's process. This process is consistent with the approach recommended by a multi-agency task group regarding defining impacted areas and classifications of material.

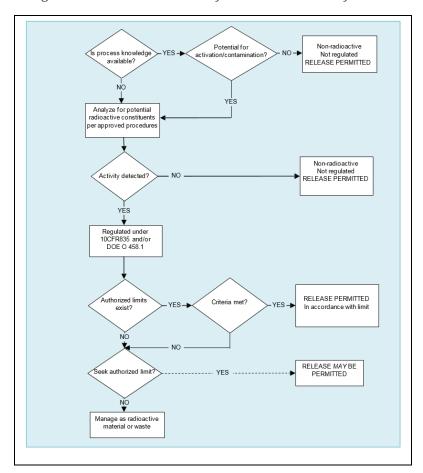


Figure 12 – General Process for Materials Classification

The application of process knowledge comprises the first step in the characterization of materials for possible release. The approach at TJNAF has historically been a conservative one: if materials were in the accelerator enclosure during beam operations, it is assumed that they may be activated, and they are subject to further analysis. Surveys and sampling and analysis are conducted by trained technicians using formal, written procedures. Results of the surveys or other analyses are documented appropriately.

In 2022, the estimated volume of materials released through the process described above was about 8.5 tons of solid waste and an estimated 6.8 tons of scrap metals for recycling.



Potential doses to the public from undetected radioactivity in released materials have been assessed and documented as prescribed in various national and international standards. These standards and DOE requirements apply a dose constraint of 1 mrem/year for determining the significance of potential dose to the public. The measurement sensitivity of the Facility's procedures was evaluated against this benchmark as part of its technical basis, confirming that potential dose to a member of the public through this pathway is insignificant.

Independent review of TJNAF's process for releasing materials from radiological control is conducted periodically by DOE or a designated third party.

TJNAF sought no Authorized Limits for the release of material containing residual radioactivity in 2022. All materials that exhibit radiation above background levels were managed as radioactive material, and either saved for beneficial reuse, or classified as waste. Almost all radioactive waste generated at TJNAF is low-level waste (LLW), with an occasional small additional amount of mixed-LLW (MLLW). This waste is transferred for offsite disposal at an authorized disposal facility. No waste transfers occurred in 2022.

#### 4.3 POTENTIAL DOSE TO THE PUBLIC

Controls are in place to minimize exposure from both direct radiation and radiation from activated materials to facility personnel, the environment, and the public. Access to the Accelerator Site and to areas housing radioactive material is strictly limited. Fencing, safety interlocks, signage, training, and other engineered and administrative controls prevent inadvertent exposures to direct and induced radiation.

The direct dose and air emissions discussed above are the only sources for which any contributions to public dose can be directly measured or calculated. Other sources involve only hypothetical doses. In *Figure 13 – TJNAF Radiological Dose Summary for 2022* - the maximum possible dose to the public assumes a 24-hour a day, 365-days-a-year exposure to the highest levels measured at the site boundary. However, it is not credible under any plausible conditions for a member of the public to actually receive this dose. The southern and western boundaries of the site, where the monitors are located, are heavily wooded and mostly undeveloped or adjacent to a major roadway. All site boundaries are also posted with "U.S. Government – No Trespassing" signs.



Figure 13 - TJNAF Radiological Dose Summary for 2022

Pathway	Dose to Maximally Exposed Individual, mrem	% of 100 mrem/yr DOE Limit	Estimated Population Dose, person-rem
Air*	0.0131	0.0131	0.023
Water**	~0	~0	<0.1 <sup>f</sup>
Release of materials**	~0	~0	<0.1 <sup>f</sup>
Direct radiation***	3.63	3.63	<0.1∫
Total plausible maximum	0.21	0.21	<0.3
Plausible scenario †	0.079	0.079	-

<sup>\*</sup>From 2022 atmospheric modeling results for National Emission Standards for Hazardous Air Pollutants (NESHAP) reporting

Using the measured dose from continuous monitoring and calculated dose from CAP88-PC modeling, one can construct an exposure scenario in which a more realistic estimate of the maximum potential dose to a member of the public is obtained. A reasonably conservative scenario might involve exposure at the boundary in which an individual spent two hours per day walking along the site boundary or waiting for a Jefferson Avenue bus, and did so for 250 days of the year. Under this scenario, we can assign the average dose rate from monitoring to the individual for the entire occupancy duration. This hypothetical case represents a conservative scenario for the MEI for this source. Given these conditions, the MEI for this exposure path would have received 0.207 mrem in 2022 from direct radiation, 0.207% of the DOE limit of 100 mrem. The potential dose from air releases is also modeled using a 100% exposure time assumption. A reasonable modification would be to adjust this value for a typical occupational duration (2000 hours) at the location of concern. This results in a dose of 0.003 mrem.

<sup>\*\*</sup> See text below

<sup>\*\*\*</sup> From Boundary Radiation Monitors, before applying realistic exposure scenario (see text)

<sup>&</sup>lt;sup>f</sup> Estimated upper bound for population doses from these pathways

<sup>†</sup> Total effective dose using a conservative, reasonable exposure scenario (see text)



Doses from these two sources represent the only reasonably quantifiable exposure pathways to the public from Facility operations. If we combine the dose from these two scenarios, the maximum postulated dose from all pathways to a member of the public from TJNAF operations in 2022 is approximately 0.21 mrem.

There is no public or private use of the shallow aquifer in the vicinity of TJNAF; thus, there is no exposure to the public via contact with or ingestion of groundwater. No accelerator-produced radioactivity was detected in any of the samples from the End Station Sump or in surface water. Considering the extremely small quantities of radioactivity that are potentially present in this effluent, the potential dose to a member of the public or biota from this pathway is insignificant. A 2013 RESRAD-based evaluation found that the total dose from pathways such as ingestion of plants, fish, meat, and milk, as well as all pathways related to surface water, was in the range of  $10^{-8}$  mrem/year. The upper bound on the estimate of the total population dose from all liquid effluent pathways is less than 0.1 rem/y.

As described earlier, DOE requirements apply a dose constraint of 1 mrem/year for the release of property to the public. The primary exposure pathway for potential dose from this source is through metal recycling. Given the modest volume of metal released to this pathway, and the conservative protocols in place for material release, potential dose to an individual from this exposure path is considered negligibly small. Estimates of the population dose from this pathway, assuming all released material contained the upper limit of radioactivity are in the range of 0.5 rem/y. More realistic assumptions result in a population dose well below 0.1 rem/y.

#### 4.4 ADDRESSING RADIATION PROTECTION FOR BIOTA IN ASER

# 4.4.1 DOSE RATE LIMITS FOR PROTECTION OF BIOTA & METHODS FOR COMPLIANCE

TJNAF can only estimate absorbed dose to local biota (aquatic or terrestrial). The DOE has provided guidance on evaluating dose that may be received by biota. DOE-Standard-1153-2002 provides screening values for both terrestrial and aquatic organisms. The internationally recommended dose limit for terrestrial biota, 0.1 rad/day, is the lowest limit for any biota. The rad is a dose unit similar to the rem, but it does not contain any of the risk factors associated with exposure to humans. Therefore, all criteria are met if doses do not exceed 0.1 rad/day.

The best indicators of dose to biota are the passive dosimeters placed at various locations around the property. These are the same types of dosimeters used to monitor worker exposure. In 2022, monitored doses from 48 locations were used for purposes of estimating environmental dose.





Earthen domes over Halls A, B, and C

During 2022, the site provided habitat for deer, foxes, raccoons, squirrels, groundhogs and other small mammals, reptiles, aquatic macroinvertebrates, and a wide variety of birds. The birds and some of the mammals roam the site, but others (like the groundhogs) live in an established burrow. The biota expected to receive the maximum dose would be ground-dwelling animals living in the earthen berms over the experimental halls.

Figure 14 – Distribution of 2022 Dose Reflected by Environmental Dosimeters - shows the frequency distribution of annual (2022) doses from the network of dosimeters. The maximum recorded dose was 323 mrad, measured at the east side of the Hall C beam dump cooling water building. Dividing this value by 365 days yields an average dose of 0.00088 rad/day, far below the most stringent criteria. Figure 15 – Environmental Radiation vs. Limit - illustrates these data.



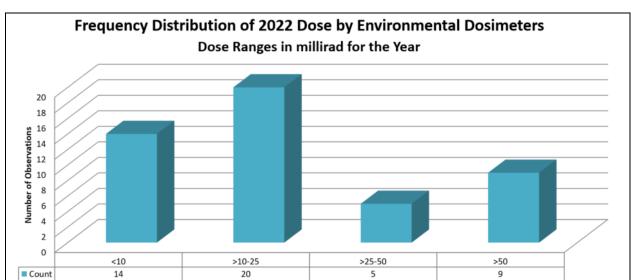


Figure 14 –Distribution of 2022 Dose Reflected by Environmental Dosimeters

Figure 14A – Five Year Summary of Distribution of Dose in millirad/year Reflected by Environmental Dosimeters

Five Year St	Five Year Summary of Distribution of Dose in millirad/year Reflected by Environmental Dosimeters					osimeters	
Year	<10	>10-25	>25-50	>50	>50-75	>75-100	>100
2022 Count	14	20	5	9	3	3	3
2021 Count	22	15	2	-	-	-	-
2020 Count	28	7	3	-	-	-	-
2019 Count	28	8	0	2	1	-	1
2018 Count	27	8	1	2	-	-	2



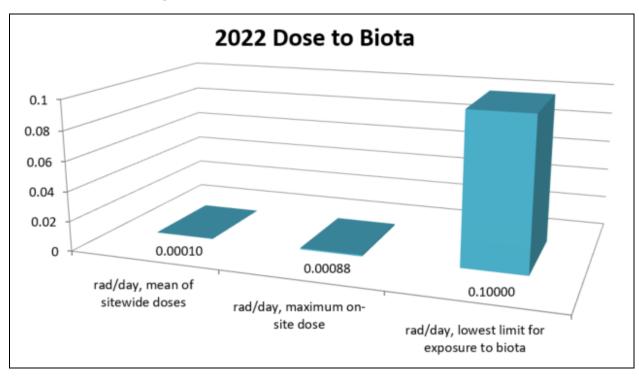


Figure 15 – Environmental Radiation Dose vs. Limit

Figure 15A – Five Year Summary of Dose to Biota

	Five Year Summary of Dose to Biota				
Year	Rad/day, mean of site- wide doses	Rad/day, maximum on- site dose	Rad/day, lowest limit for exposure to biota		
2022	0.000104	0.00088	0.1		
2021	0.000037	0.00009	0.1		
2020	0.000013	0.000082	0.1		
2019	0.000029	0.00057	0.1		
2018	0.000037	0.00058	0.1		



#### 4.5 UNPLANNED RADIOLOGICAL RELEASES

TJNAF had no unplanned radiological releases in 2022.

#### 4.6 ENVIRONMENTAL RADIOLOGICAL MONITORING

Ionizing radiation and a variety of radioactive materials are by-products of research activities at TJNAF. Any potential impacts have been significantly reduced by adhering to the philosophy of "as low as reasonably achievable" (ALARA) in dealing with potential sources of radiation. The potential dose to members of the public from various pathways, such as inhalation, ingestion, and skin absorption, is evaluated by the ES&H Division to demonstrate compliance with regulatory limits (as required by DOE Order 458.1, "Radiation Protection of the Public and the Environment").



## 5 GROUNDWATER PROTECTION PROGRAM

Figure 16 – Typical Cross Section of Boring at TJNAF Site, compiled from several on-site boring logs, depicts a typical cross section. The CEBAF tunnel and experimental end stations are located underground within the Yorktown Formation. Activation of the groundwater and soil are a potential source of groundwater contamination. Groundwater occurs site-wide at a depth of approximately 3 to 25 feet below grade. Groundwater quality in the soil surrounding the accelerator complex is the Commonwealth's greatest concern with site operations.

Figure 16 - Typical Cross Section of Boring at TJNAF Site

Depth,	Description	
ft.		
0	Loose to stiff, gray,	
	sandy CLAY	
5	Loose, orange-brown	
	clayey fine SAND	
7	Loose gray silty fine	
	SAND	
12	Loose to firm, gray fine	
	to medium SAND	
22	Very stiff, gray, shelly,	
	sandy SILT	
27	Firm, white, cemented	
	shells	
32	Firm, gray, very silty,	
	fine SAND with shell	
	fragments	
37	Very stiff, very sandy	
	SILT with shell	
	fragments	
40	Boring Terminated	

The monitoring of VPDES-permitted wells for groundwater quality continued in 2022, and provided much of the basis for the Groundwater Protection Program. Through a combination of engineered 2022 Annual Site Environmental Report



controls (e.g. shielding) designed into the CEBAF and LERF facilities, and adherence to operational limits, no measurable groundwater activation was produced on or offsite.

Many other programs at TJNAF contribute to groundwater protection: spill prevention and control, pollution prevention and waste minimization, materials storage, and waste management are a few.

Relatively recent information places TJNAF in a unique geologic position. Approximately 35 million years ago, a giant bolide<sup>1</sup> blasted a huge crater into the continental shelf. A bolide of this magnitude creates a complex crater with inner and outer rims.

As Figure 17 – Delineation of Inner and Outer Craters indicates, the outer rim of the crater lies across Newport News. The inner and outer rims have complex, characteristic stratigraphic features, as shown in Figure 18 – Location of TJNAF Relative to the Outer Rim of the Chesapeake Bay Bolide Crater.



Figure 17 – Delineation of Inner and Outer Craters



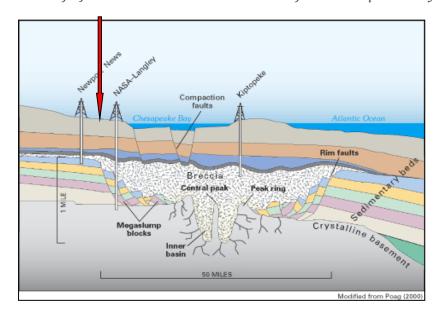


Figure 18 – Location of TJNAF Relative to the Outer Rim of the Chesapeake Bay Bolide Crater

The red arrow (*Figure 18 – Location of TJNAF Relative to the Outer Rim of the Chesapeake Bay Bolide Crater*) indicates the approximate location of TJNAF relative to the Chesapeake Bay bolide crater. Site geology could be more complex than once thought. Notably, in this area, the Yorktown-Eastover aquifer is greatly diminished. Extensive studies of the groundwater characteristics within the outer rim show that even deeper aquifers were affected by the bolide, which evaporated water more than a mile deep. That water was replaced by saline water, which remains present to this day in the Potomac aquifer and other, deeper groundwater sources.

TJNAF activities to date have involved only the Yorktown-Eastover aquifer; that aquifer is the focus of our Groundwater Protection Program. The Yorktown-Eastover aquifer is represented in the above figure by the blue layer between the orange-tan (Yorktown) and dark gray (Eastover) formations.

Semiannual monitoring of wells installed around the Hall D complex was initiated in the Fall of 2016, as a result of the reissuance of VPDES Permit VAR0089320. Groundwater data from wells around Hall D for 2022 is consistent in quality with the remainder of the TJNAF site.



## 6 QUALITY ASSURANCE (QA)

Extensive QA activities ensure that TJNAF's environmental monitoring program continually performs in accordance with the principles of the QA Program (DOE Order 414.1D) and the requirements of DOE Order 458.1. The QA Program includes:

- Qualification of the laboratories that provide analytical services.
- Verification of certification to perform analytical work.
- Review of performance test results.
- Assessment of the adequacy of each subcontractor's internal quality control (QC) practices, recordkeeping, chain of custody, etc.

In addition to the internal QA performed by TJNAF's Environment, Safety, and Health Division, independent assessments are performed by Performance Assurance, the DOE Site Office, regulatory agencies such as the EPA and Virginia Department of Environmental Quality, and oversight groups within DOE. No QA concerns regarding environmental sampling protocols or results were noted in 2022.

An independent laboratory (James R. Reed & Associates) collected most of 2022's VPDES and HRSD permit-required water samples. Other samples that involve radionuclide analysis, including some required by the HRSD permit, are collected by the ES&H Division and analyzed in TJNAF's radiological analysis facility (RAL). Composites of these samples are then produced and delivered to the independent lab. Eberline Services performed all subcontracted radiological analyses. James R. Reed is a Virginia Environmental Laboratory Accreditation Program (VELAP) certified facility as administered by the Virginia Division of Consolidated Laboratory Services (DCLS). The DCLS administers the certification/accreditation program and conducts inspections of environmental laboratories to ensure consistency with the National Environmental Facilityoratory Accreditation Program (NELAP).

Samples collected by external analytical laboratories are analyzed for radiological (and non-radiological) attributes using standard EPA-approved analytical procedures. Both external facilities and TJNAF have a continuing program of analytical laboratory QC. Participation in inter-laboratory crosschecks, analysis of various blanks, and replicate sampling and analysis verify data quality. ES&H Division staff and other responsible TJNAF personnel review all analytical data for the samples analyzed under their subcontracts. The analytical results are reviewed relative to the accompanying QA/QC results and compared with regulatory limits for acceptability. These reviews include inspection of chain-of-custodies, sample stewardship, sample handling and transport, and sampling protocols. When applicable to the analysis requested, analytical labs must be appropriately certified.

On-going precision and accuracy are monitored by analysis of the following with each batch of samples taken under Permit VA0089320: laboratory standards, duplicate determinations, matrix spikes, and matrix spike duplicates. These data are used to calculate the relative standard deviation

2022 Annual Site Environmental Report



on all applicable parameters. The quality of the data is then evaluated and compared to regulatory limits to determine acceptability. Satisfactory results from the vendors enable TJNAF to validate compliance with the QA requirements in the permit.

TJNAF and Eberline Services participate in the Mixed Analyte Performance Evaluation Program (MAPEP) conducted by DOE's Radiological and Environmental Services Laboratory, which is available to all DOE subcontractors. This program tests the quality of environmental radiological and non-radiological measurements and provides DOE with complex-wide comparability of measurement performance. In the two rounds of MAPEP QA testing in 2022, overall performance by both TJNAF and Eberline was acceptable, with only minor potential quality concerns associated with false positive results or results for constituents that are not of concern at TJNAF. Results of the MAPEP testing can be found at: <a href="http://www.id.energy.gov/resl/mapep/mapepreports.html">http://www.id.energy.gov/resl/mapep/mapepreports.html</a>.

TJNAF also participates in an additional annual quality test for analysis of tritium. *Figure 19 – Environmental Resource Association (ERA) Quality Control Program for Tritium Analysis* - demonstrates the agreement between the control samples and the values reported by our radioanalytical laboratory over time (note: two rounds of testing – late 2019 and early 2020 – were not conducted due to the COVID pandemic). A persistent negative bias indicated in the results since 2017 was addressed by procurement of new calibration standards and full recalibration of TJNAF's liquid scintillation counting system.

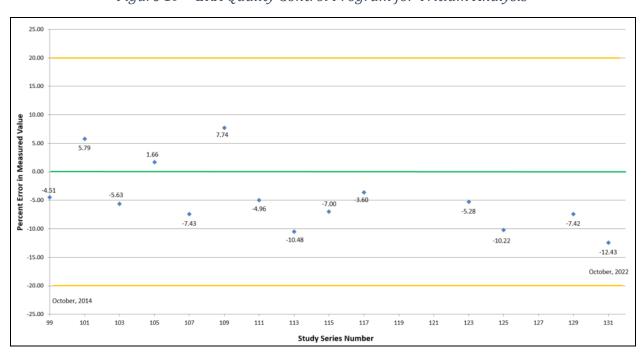


Figure 19 – ERA Quality Control Program for Tritium Analysis



# 7 ACRONYMS LIST

ALARA	As Low As Reasonably Achievable		
AFV	Alternative Fuel Vehicles		
ASHRAE	American Society of Heating, Refrigerating, and Air-conditioning Engineers		
BAT	Best Available Technology		
BDX	Beam Dump Experiment		
Be-7	Beryllium-7		
BMP	Best Management Practices		
BOMARC	Boeing and Michigan Aerospace Research Center		
BTU	British Thermal Unit		
CASA	Center for Advanced Studies of Accelerators		
CD	Critical Decision		
CEBAF	Continuous Electron Beam Accelerator Facility		
CFR	Code of Federal Regulations		
CHL	Central Helium Liquifier		
Ci	Curie		
CLAS12	CEBAF Large Acceptance Spectrometer for 12 GeV Upgrade		
CMSA	Central Material Storage Area		
CRAD/LOI	Criteria Review and Approach Document/Lines of Inquiry		
CRE	CEBAF Center Renovation & Expansion		
CTF	Chiller Treatment Facility		
DCLS	Virginia Division of Consolidated Laboratory Services		
DEQ	Virginia Department of Environmental Quality		
DOD	Department of Defense		
DOE	Department of Energy		



EA Environmental Assessment  ECM Energy Conservation Measures  EEL Experimental Equipment Facility  EISA Energy Independence and Security Act  EIU Energy Intensity Utilization  EMS Environmental Management System  E.O. Executive Order  EPA Environmental Protection Agency  EPCRA Emergency Planning and Community Right-to-Know Act of 1986  EPEAT Electronic Product Environmental Assessment Tool  ERA Environmental Resource Association  ES&H Environment, Safety and Health  ES&H Environment, Safety, and Health  FAR Federal Acquisition Regulation  FEL Pree Electron Laser  FIFFA Federal Insecticide, Fungicide, and Rodenticide Act  FML Facilities Management & Logistics  FONSI Pinding of No Significant Impact  FY Fiscal Year  GeV Billion (Giga)-electron Volts  GHG Greenhouse gas  GP Cuiding Principles  GSF Gross Square Foot  H-3 Tritium  HEMSF High Energy Mission Specific Facility		
ECM Energy Conservation Measures  EEL Experimental Equipment Facility  EISA Energy Independence and Security Act  EIU Energy Intensity Utilization  EMS Environmental Management System  E.O. Executive Order  EPA Environmental Protection Agency  EPCRA Emergency Planning and Community Right-to-Know Act of 1986  EPEAT Electronic Product Environmental Assessment Tool  ERA Environmental Resource Association  ES&H Environment, Safety, and Health  ES&H Environment, Safety, and Health  FAR Federal Acquisition Regulation  FEL Free Electron Laser  FIFEA Federal Insecticide, Fungicide, and Rodenticide Act  FML Facilities Management & Logistics  FONSI Finding of No Significant Impact  FY Fiscal Year  GeV Billion (Giga)-electron Volts  GHG Greenhouse gas  GP Guiding Principles  GSF Gross Square Foot  H-3 Tritium	EA	Environmental Aggreement
EEL Experimental Equipment Facility  EISA Energy Independence and Security Act  EIU Energy Intensity Utilization  EMS Environmental Management System  E.O. Executive Order  EPA Environmental Protection Agency  EPCRA Emergency Planning and Community Right-to-Know Act of 1986  EPEAT Electronic Product Environmental Assessment Tool  ERA Environmental Resource Association  ES&H Environment, Safety and Health  ES&H Environment, Safety and Health  FAR Federal Acquisition Regulation  FEL Free Electron Laser  FIFICA Federal Insecticide, Fungicide, and Rodenticide Act  FML Pacilities Management & Logistics  FONSI Finding of No Significant Impact  FY Fiscal Year  GeV Billion (Giga)-electron Volts  GHG Greenhouse gas  GP Guiding Principles  GSF Gross Square Foot  Tritium	EA	Environmental Assessment
EISA Energy Independence and Security Act  EIU Energy Intensity Utilization  EMS Environmental Management System  E.O. Executive Order  EPA Environmental Protection Agency  EPCRA Emergency Planning and Community Right-to-Know Act of 1986  EPEAT Electronic Product Environmental Assessment Tool  ERA Environmental Resource Association  ES&H Environment, Safety, and Health  ES&H Environment, Safety, and Health  ES&H Environment, Safety, and Health  FAR Federal Acquisition Regulation  FEL Free Electron Laser  FIFRA Pederal Insecticide, Fungicide, and Rodenticide Act  FML Facilities Management & Logistics  FONSI Finding of No Significant Impact  FY Fiscal Year  GeV Billion (Giga)-electron Volts  GHG Greenhouse gas  GP Guiding Principles  GSF Gross Square Foot  H-3 Tritium	ECM	Energy Conservation Measures
EIU Energy Intensity Utilization  EMS Environmental Management System  E.O. Executive Order  EPA Environmental Protection Agency  EPCRA Emergency Planning and Community Right-to-Know Act of 1986  EPEAT Electronic Product Environmental Assessment Tool  ERA Environmental Resource Association  ES&H Environment, Safety and Health  ES&H Environment, Safety, and Health  FAR Federal Acquisition Regulation  FEL Free Electron Laser  FIFRA Federal Insecticide, Fungicide, and Rodenticide Act  FML Facilities Management & Logistics  FONSI Finding of No Significant Impact  FY Fiscal Year  GeV Billion (Giga)-electron Volts  GHG Greenhouse gas  GP Guiding Principles  GSF Gross Square Foot  H-3 Tritium	EEL	Experimental Equipment Facility
EMS Environmental Management System  E.O. Executive Order  EPA Environmental Protection Agency  EPCRA Emergency Planning and Community Right-to-Know Act of 1986  EPEAT Electronic Product Environmental Assessment Tool  ERA Environmental Resource Association  ES&H Environment, Safety and Health  ES&H Environment, Safety, and Health  FAR Federal Acquisition Regulation  FEL Free Electron Laser  FIFRA Pederal Insecticide, Fungicide, and Rodenticide Act  FML Facilities Management & Logistics  FONSI Finding of No Significant Impact  FY Fiscal Year  GeV Billion (Giga)-electron Volts  GHG Greenhouse gas  GP Guiding Principles  GSF Gross Square Foot  H-3 Tritium	EISA	Energy Independence and Security Act
EO. Executive Order  EPA Environmental Protection Agency  EPCRA Emergency Planning and Community Right-to-Know Act of 1986  EPEAT Electronic Product Environmental Assessment Tool  ERA Environmental Resource Association  ES&H Environment, Safety and Health  ES&H Environment, Safety, and Health  FAR Federal Acquisition Regulation  FEL Free Electron Laser  FIFRA Federal Insecticide, Fungicide, and Rodenticide Act  FML Facilities Management & Logistics  FONSI Finding of No Significant Impact  FY Fiscal Year  GeV Billion (Giga)-electron Volts  GHG Greenhouse gas  GP Guiding Principles  GSF Gross Square Foot  H-3 Tritium	EIU	Energy Intensity Utilization
EPA Environmental Protection Agency  EPCRA Emergency Planning and Community Right-to-Know Act of 1986  EPEAT Electronic Product Environmental Assessment Tool  ERA Environmental Resource Association  ES&H Environment, Safety and Health  ES&H Environment, Safety, and Health  FAR Federal Acquisition Regulation  FEL Free Electron Laser  FIFRA Federal Insecticide, Fungicide, and Rodenticide Act  FML Facilities Management & Logistics  FONSI Finding of No Significant Impact  FY Fiscal Year  GeV Billion (Giga)-electron Volts  GHG Greenhouse gas  GP Guiding Principles  GSF Gross Square Foot  H-3 Tritium	EMS	Environmental Management System
EPCRA Emergency Planning and Community Right-to-Know Act of 1986  EPEAT Electronic Product Environmental Assessment Tool  ERA Environmental Resource Association  ES&H Environment, Safety and Health  ES&H Environment, Safety, and Health  FAR Federal Acquisition Regulation  FEL Free Electron Laser  FIFRA Federal Insecticide, Fungicide, and Rodenticide Act  FML Facilities Management & Logistics  FONSI Finding of No Significant Impact  FY Fiscal Year  GeV Billion (Giga)-electron Volts  GHG Greenhouse gas  GP Guiding Principles  GSF Gross Square Foot  H-3 Tritium	E.O.	Executive Order
EPEAT Electronic Product Environmental Assessment Tool  ERA Environmental Resource Association  ES&H Environment, Safety and Health  ES&H Environment, Safety, and Health  ES&H Environment, Safety, and Health  FAR Federal Acquisition Regulation  FEL Free Electron Laser  FIFRA Federal Insecticide, Fungicide, and Rodenticide Act  FML Facilities Management & Logistics  FONSI Finding of No Significant Impact  FY Fiscal Year  GeV Billion (Giga)-electron Volts  GHG Greenhouse gas  GP Guiding Principles  GSF Gross Square Foot  H-3 Tritium	EPA	Environmental Protection Agency
ERA Environmental Resource Association  ES&H Environment, Safety and Health  ES&H Environment, Safety, and Health  FAR Federal Acquisition Regulation  FEL Free Electron Laser  FIFRA Federal Insecticide, Fungicide, and Rodenticide Act  FML Facilities Management & Logistics  FONSI Finding of No Significant Impact  FY Fiscal Year  GeV Billion (Giga)-electron Volts  GHG Greenhouse gas  GP Guiding Principles  GSF Gross Square Foot  H-3 Tritium	EPCRA	Emergency Planning and Community Right-to-Know Act of 1986
ES&H Environment, Safety and Health  ES&H Environment, Safety, and Health  FAR Federal Acquisition Regulation  FEL Free Electron Laser  FIFRA Federal Insecticide, Fungicide, and Rodenticide Act  FML Facilities Management & Logistics  FONSI Finding of No Significant Impact  FY Fiscal Year  GeV Billion (Giga)-electron Volts  GHG Greenhouse gas  GP Guiding Principles  GSF Gross Square Foot  H-3 Tritium	EPEAT	Electronic Product Environmental Assessment Tool
ES&H Environment, Safety, and Health  FAR Federal Acquisition Regulation  FEL Free Electron Laser  FIFRA Federal Insecticide, Fungicide, and Rodenticide Act  FML Facilities Management & Logistics  FONSI Finding of No Significant Impact  FY Fiscal Year  GeV Billion (Giga)-electron Volts  GHG Greenhouse gas  GP Guiding Principles  GSF Gross Square Foot  H-3 Tritium	ERA	Environmental Resource Association
FAR Federal Acquisition Regulation  FEL Free Electron Laser  FIFRA Federal Insecticide, Fungicide, and Rodenticide Act  FML Facilities Management & Logistics  FONSI Finding of No Significant Impact  FY Fiscal Year  GeV Billion (Giga)-electron Volts  GHG Greenhouse gas  GP Guiding Principles  GSF Gross Square Foot  H-3 Tritium	ES&H	Environment, Safety and Health
FEL Free Electron Laser  FIFRA Federal Insecticide, Fungicide, and Rodenticide Act  FML Facilities Management & Logistics  FONSI Finding of No Significant Impact  FY Fiscal Year  GeV Billion (Giga)-electron Volts  GHG Greenhouse gas  GP Guiding Principles  GSF Gross Square Foot  H-3 Tritium	ES&H	Environment, Safety, and Health
FIFRA Federal Insecticide, Fungicide, and Rodenticide Act  FML Facilities Management & Logistics  FONSI Finding of No Significant Impact  FY Fiscal Year  GeV Billion (Giga)-electron Volts  GHG Greenhouse gas  GP Guiding Principles  GSF Gross Square Foot  H-3 Tritium	FAR	Federal Acquisition Regulation
FML Facilities Management & Logistics  FONSI Finding of No Significant Impact  FY Fiscal Year  GeV Billion (Giga)-electron Volts  GHG Greenhouse gas  GP Guiding Principles  GSF Gross Square Foot  H-3 Tritium	FEL	Free Electron Laser
FONSI Finding of No Significant Impact  FY Fiscal Year  GeV Billion (Giga)-electron Volts  GHG Greenhouse gas  GP Guiding Principles  GSF Gross Square Foot  H-3 Tritium	FIFRA	Federal Insecticide, Fungicide, and Rodenticide Act
FY Fiscal Year  GeV Billion (Giga)-electron Volts  GHG Greenhouse gas  GP Guiding Principles  GSF Gross Square Foot  H-3 Tritium	FML	Facilities Management & Logistics
GeV Billion (Giga)-electron Volts  GHG Greenhouse gas  GP Guiding Principles  GSF Gross Square Foot  H-3 Tritium	FONSI	Finding of No Significant Impact
GHG Greenhouse gas  GP Guiding Principles  GSF Gross Square Foot  H-3 Tritium	FY	Fiscal Year
GP Guiding Principles GSF Gross Square Foot H-3 Tritium	GeV	Billion (Giga)-electron Volts
GSF Gross Square Foot H-3 Tritium	GHG	Greenhouse gas
H-3 Tritium	GP	Guiding Principles
	GSF	Gross Square Foot
HEMSF High Energy Mission Specific Facility	H-3	Tritium
	HEMSF	High Energy Mission Specific Facility
HPSB High Performance and Sustainable Building	HPSB	High Performance and Sustainable Building



HRSD	Hampton Roads Sanitation District
ILA	Industrial, Landscaping, and Agricultural
ISM	Integrated Safety Management
ISO	International Organization for Standardization
TJNAF	Thomas Jefferson National Accelerator Facility
JSA	Jefferson Science Associates, LLC
kg	Kilogram
kW	Kilowatt
LED	Light-Emitting Diode
LEEDS	Leadership in Energy and Environmental Design
LERF	Low Energy Recirculator Facility
LQG	Large Quantity Generator
LID/GI	Low Impact Development/Green Infrastructure
LLW	Low Level Radioactive Waste
Mn-54	Manganese-54
MAPEP	Mixed Analytic Performance Evaluation Program
MBTU	One Million British Thermal Units
MDA	Minimum Detectable Activity
MEI	Maximum Exposed Individual
METF	Maximum Extent Technically Feasible
MOLLER	Measurement of Lepton-Lepton Electroweak Reaction
mrem	millirem
mSv	millisievert
MS4	Municipal Separate Storm Sewer Systems
Na-22	Sodium-22
NAAQS	National Ambient Air Quality Standards



NASA	National Aeronautics and Space Administration
	·
NELAP	National Environmental Laboratory Accreditation Program
NEPA	National Environmental Policy Act
NESHAP	National Emission Standards for Hazardous Air Pollutants
NOV	Notice of Violation
ODS	Ozone-Depleting Substance
QA	Quality Assurance
QC	Quality Control
PC	Personal Computer
PUE	Power Utilization Effectiveness
PV	Photo Voltaic
Radcon	Radiation Control
RAL	Radiological Analysis Laboratory
RBM	Radiation Boundary Monitor
RCRA	Resource Conservation and Recovery Act
REC	Renewable Energy Credit
REM	Roentgen equivalent man
RESRAD	Residual Radiation
SARA	Superfund Amendments and Reauthorization Act
SPCC	Spill Prevention, Control, and Countermeasure
SqFt	Square Feet
SQG	Small Quantity Generator
SRF	Superconducting Radiofrequency
SARA	Superfund Amendments and Reauthorization Act
TEDF	Technology Engineering and Development Facility
TJNAF	Thomas Jefferson National Accelerator Facility



TJSO	Thomas Jefferson Site Office
TMDL	Total Maximum Daily Load
UESC	Utility Energy Service Contract
UIM	Utility Infrastructure Modernization
UITF	Upgrade Injector Test Facility
VELAP	Virginia Environmental Laboratory Accreditation Program
VPDES	Virginia Pollutant Discharge Elimination System
VSMP	Virginia Stormwater Management Program
W	Watt



# 8 FIGURES

Figure 1 – Regional and Site Map of TJNAF	6
Figure 2 – TJNAF's Active Water Permits	15
Figure 3 – TJNAF's Sustainability Goal Performance	21
Figure 4 – Status of EPCRA Reporting in 2022	28
Figure 5 – Environmental Permits in 2022	30
Figure 6 – 2022 EMS Objectives Summary	33
Figure 7 – Comparison of Sources of Radiation Exposure	37
Figure 8 – Radioactive Discharges to HRSD, 2022	40
Figure 9 – Atmospheric Discharges of Radionuclides, 2022	41
Figure 10 – Direct Radiation Dose at Site Boundary, 2022	42
Figure 11 – Radiation Boundary Monitors and Groundwater Monitoring Wells	44
Figure 12 – General Process for Materials Classification	46
Figure 13 – TJNAF Radiological Dose Summary for 2022	48
Figure 14 – Distribution of 2022 Dose Reflected by Environmental Dosimeters	51
Figure 15 – Environmental Radiation Dose vs. Limit	52
Figure 16 – Typical Cross Section of Boring at TJNAF Site	54
Figure 17 – Delineation of Inner and Outer Craters	55
Figure 18 – Location of TJNAF Relative to the Outer Rim of the Chesapeake Bay Bolide Crater	56
Figure 19 – ERA Quality Control Program for Tritium Analysis	58