Particle Physics Demographics

For informal demographics group Usha Mallik (chair), Jon Bagger, HQ, Maury Tigner And

Bill Carithers (ex-officio, for LBNL data-base group)

A little history

Group has been working since about 1999

Goal:

To understand flow of young people into, and out of field

Challenges:

Access and analyze data from LBNL data base Collect the relevant data

Some progress

Data base ported to more modern form

New fields added to track more info

e.g. where to? gender

LBNL: Mike Ronen + BC

Error checking reviews on 2006 – 2008 data
Iowa group: UM and postdocs
find and correct common errors
suggest individual identifier #
to follow individuals

Some challenges

Definitions change as field evolves e.g how to count particle astrophysics

System effectively relies on continuity of cooperation of individuals entering data

If community sees no feedback —why comply?

Some frustrations

For LBNL

Incomplete response rate even after multiple requests for compliance

Eg 2008: 20 non-complying institutions

Error checking is time consuming

Non-respondents

- University of Delaware/Bartol
- City College of New York
- Colorado State Univ.
- Duke University
- Fairfield Univ.
- Harvard University
- Howard University
- Ohio State Univ.
- Oklahoma State Univ.
- Oregon State Univ.
- Univ. of Virginia
- Univ. of New Hampshire
- Univ. of Miami
- Carnegie Mellon Univ.
- Northern Kentucky Univ.
- NASA Goddard Space Flight Center
- Hobart and William Smith Colleges
- Mississippi, University of
- South Carolina, University of

Some frustrations (cont.)

For committee:

Not all suggested changes implemented --particularly individual identifier

External error checking finds many errors
even after internal error checks done
Uncertainties on numbers of interest still large

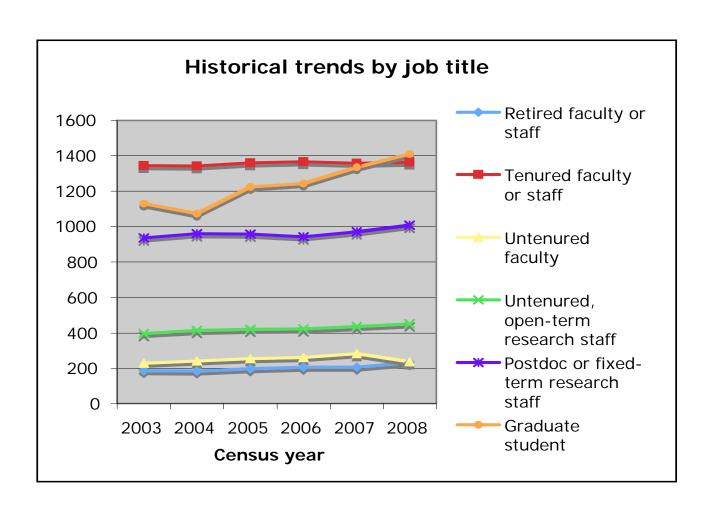
Now for some results

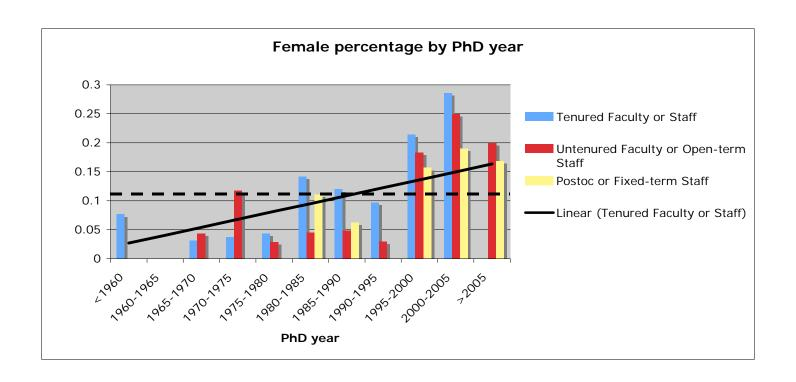
WARNING

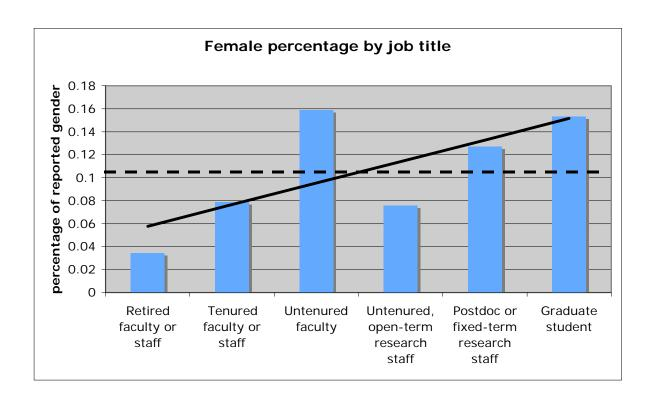
Error checking still underway

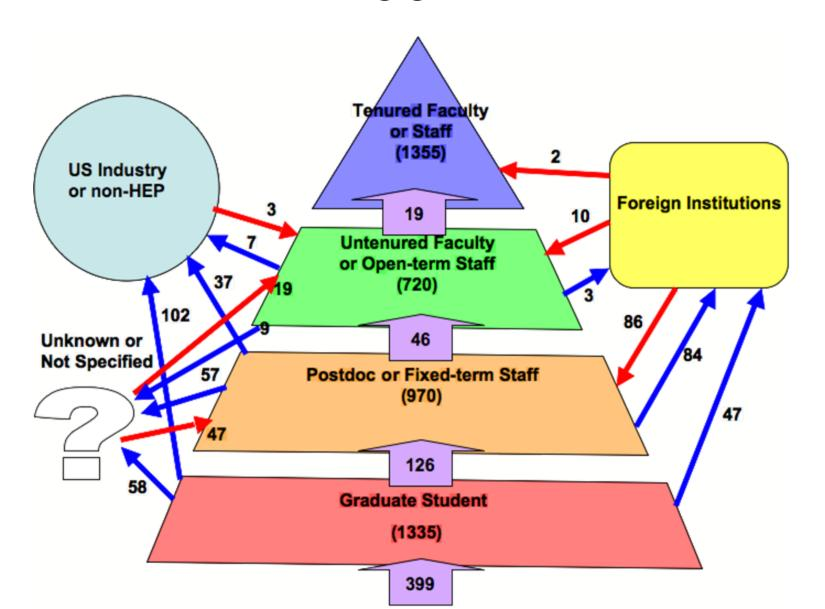
We can only guess at uncertainties in these numbers!

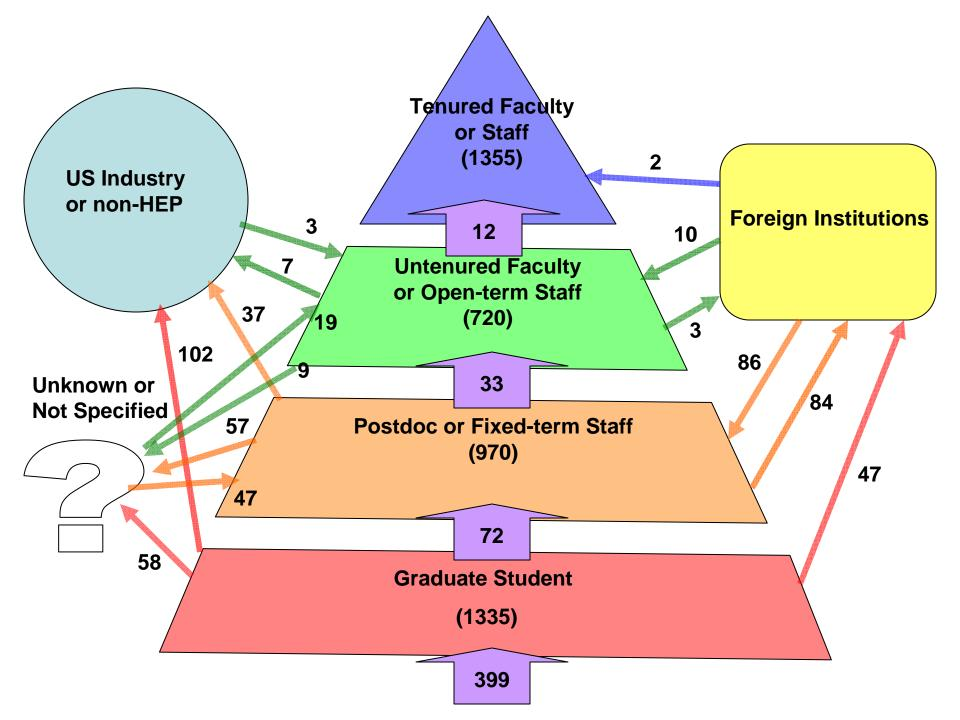
Faculty populations relatively stable











Error Checking results 2007

Big numbers have uncertainties of order few %

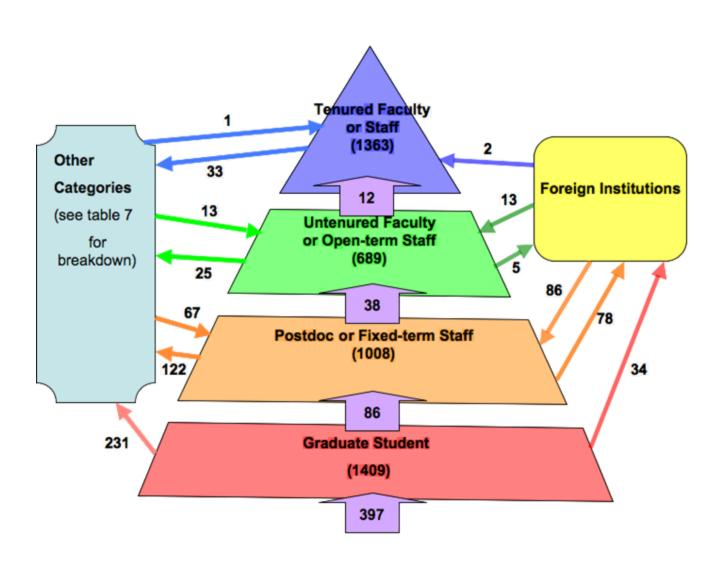
BUT

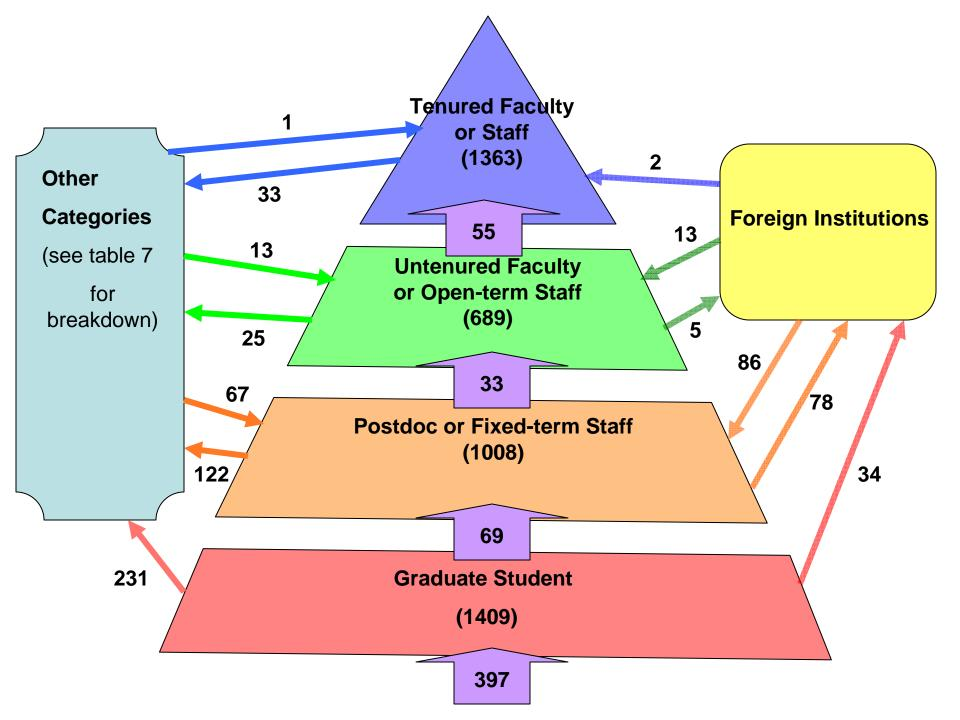
Uncertainties on who went where

1st pass ~50% external check required

second pass, maybe down to order 5-10%

Pattern continues in 2008





Staying in HEP -2008

Theory Experiment

Grad Student 45% 40%

Postdoc 61% 53%

Uncertainty?

Is this a good pattern?

Where did they go? Grad students WARNING –large Uncertainties

```
• Other physics 13
```

- Life sciences
 11
- Teaching 13
- Industry 39
- Engineering2
- Other science
- Other 23
- Don't Know 121
- HEP 155 in table 120 on chart ??35??

Story similar for postdocs.

After 10 years of "oversight"

Still can't really answer the original questions

Is this work valued?

By whom? For what?

What would it take to do it right?

Clearly needs ongoing external oversight

Whose responsibility is this?

-we are only an "ad-hoc" group

What's still needed? some personal opinions

Better data collection

responsibility to respond

Data cleaning (including individual identifiers) second level of "cleaned" info maintained year to year facilitates retrospective look back, reduces duplicative checks

Formal oversight and cross-check responsibility

Report circulated to community every year
--not just to HEPAP but to all respondents