Fusion Implementation Scenarios

John Schmidt Princeton Plasma Physics Laboratory

Socio-economics Aspects of Fusion Power VLT Program Advisory Committee Oak Ridge National Laboratory

June 28, 2000



Fusion Scenario Development Objective

- Show that fusion can be an energy source for the 21st century
- Develop an understanding of the requirements for meeting this objective
- And the implications for resources and waste

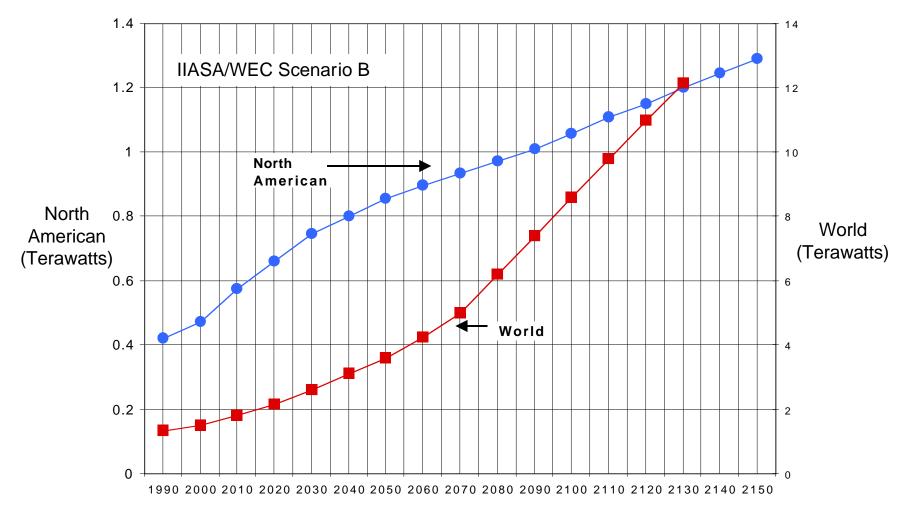


We Have Assessed Fusion Implementation Scenarios for Both the U.S. and the World

- We need to study fusion implementation in the U.S. to be able to communicate with our constituency.
- In addition, it is a little easier to extrapolate and relate to the U. S. energy future.
- To the extent that we want to illustrate impacts on atmospheric carbon dioxide we need to look at total world scenarios.
- Clearly the biggest growth in demand will be for the developing economies.



Electricity Production





Fusion Development

CALENDAR YEAR	0	2	4	6	8	10	12	14	16	18	20	22	24	26	28	30	32	34	36	38	40	42	44	46	48	50	52	54	56	58	60	70	80
ITER CONSTRUCTION																																	
ITER OPERATIONS													•																				
DEMO GO														 																			
DEMO CONCEPT DESIGN																																	
DEMO CONSTRUCTION																																	
DEMO OPERATIONS																							★										
PROTO 1 GO																																	
VNS GO																																	
VNS CONCEPT DESIGN																																	
VNS CONSTRUCTION																																	
VNS OPERATION																																	

Reference: "Results of an International Study on a High-volume Plasma-based Neutron Source for Fusion Blanket Development" Mohamed A. Abdou, Fusion Technology Vol. 29 Jan. 1996



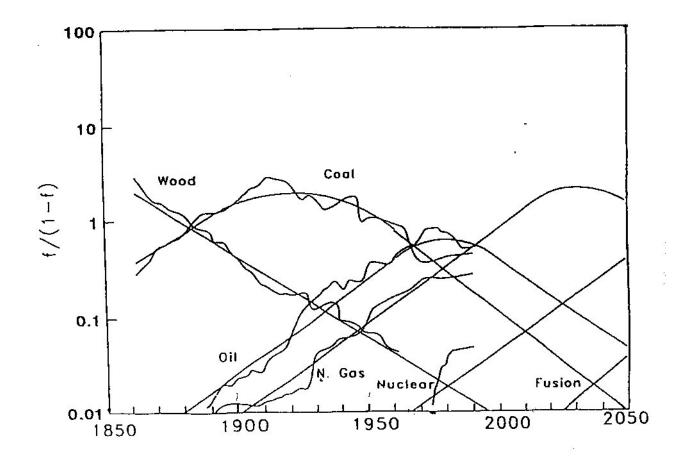


Fig. 5. Fraction, f, of world energy sources expressed as f/(1 - f).

Reference: C. Marchetti, Energy Supply, ABB/IEA GHG Forum, Baden-Dattwil, March 1997.

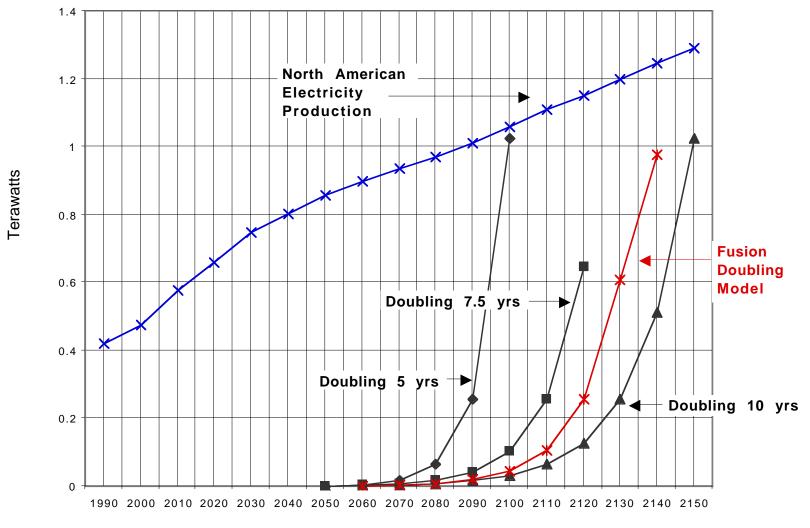


Fusion Development

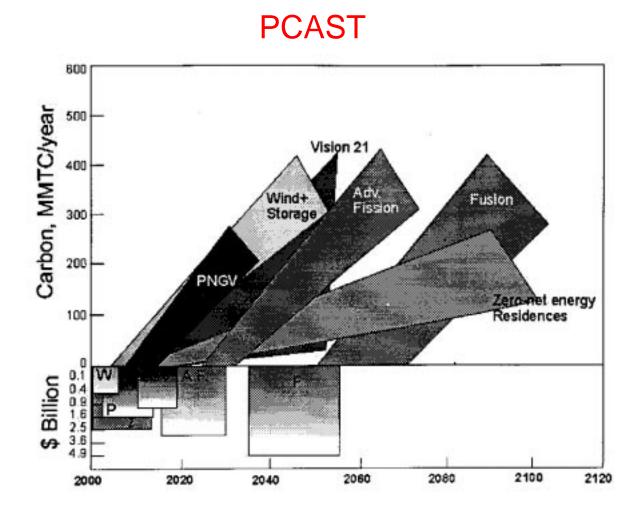
CALENDAR YEARS	38	40	42	44	46	48	50	52	54	56	58	60	62	64	66	68	70	72	74	76	78	80	82	84	86	88	90	92	94	96	98	0
PROTO GO																															\square	
																															\square	
PROTO TITLE DESIGN																															\vdash	
																															\vdash	
PROTO FAB-ASSEM-TEST		-			-					-	-								-												\vdash	-
COMMERCIAL A GO																																
																															\square	
COMMERCIAL A TITLE DESIG	N																														\square	
		<u> </u>							<u> </u>										<u> </u>												\vdash	
COMMERCIAL A F-T-A		<u> </u>								-									<u> </u>												\vdash	_
COMMERCIAL B GO		<u> </u>											_						-													-
																															\square	
COMMERCIAL B TITLE DESIG	N																														\square	
COMMERCIAL B F-T-A		-	-		-			-	-		-								-												⊢	_
COMMERCIAL C GO																																
																															\square	
COMMERCIAL D GO																															\vdash	
COMMERCIAL E GO					-			-	\vdash	┢	-								-												⊢┤	\neg
																														-	\vdash	-
COMMERCIAL F GO																																



Fusion Contributions to North American Electricity Production

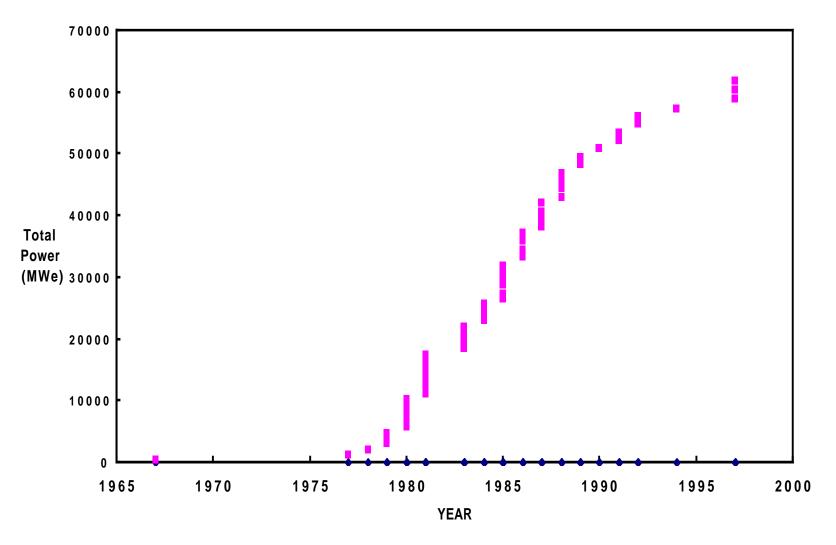






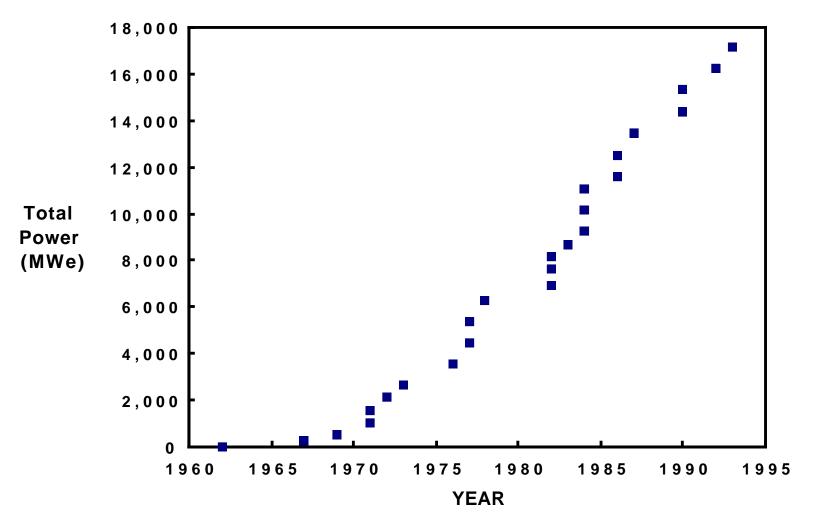


FRANCE PWR POWER (cumulative)











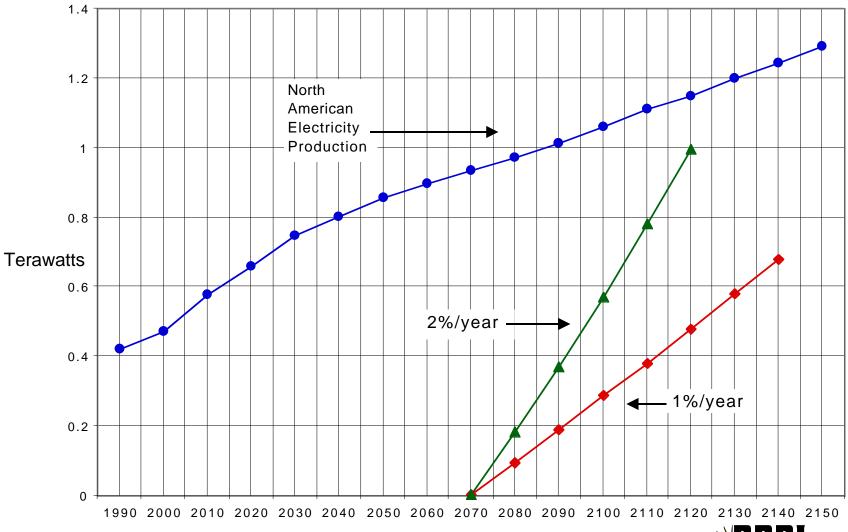
Precedents for Energy Technology Implementation


French Nuclear
CANDU - ratio to Canadian Power
CANDU - ratio to Ontario Power

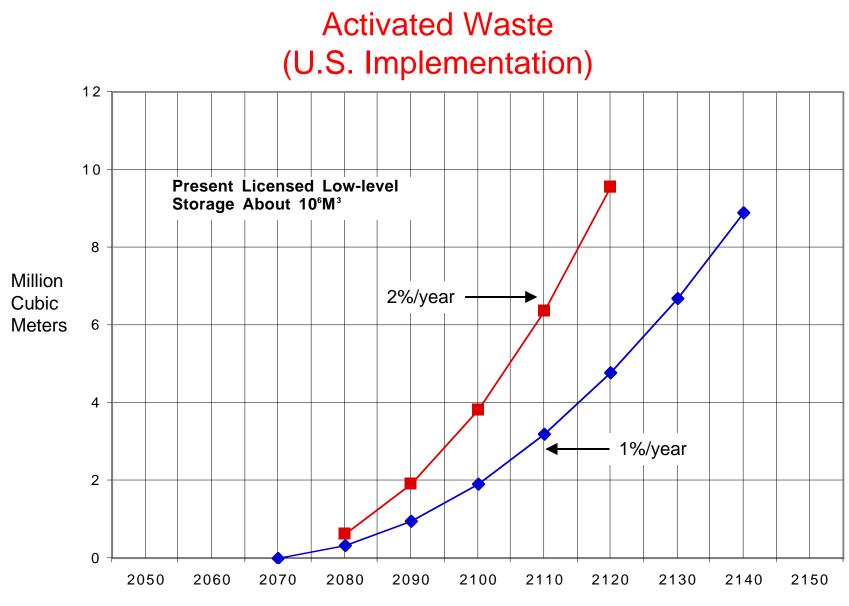
7%/year 1%/year 4%/year



Fusion Contributions to North American Electricity Production

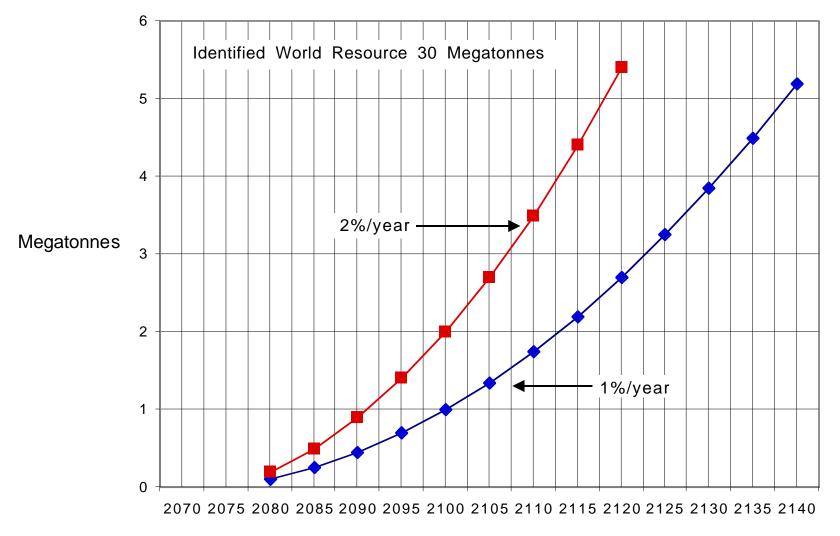






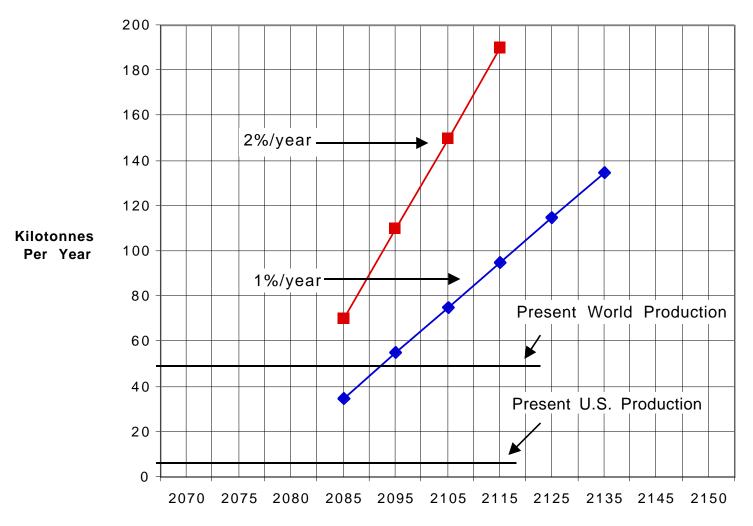


Total Vanadium Required

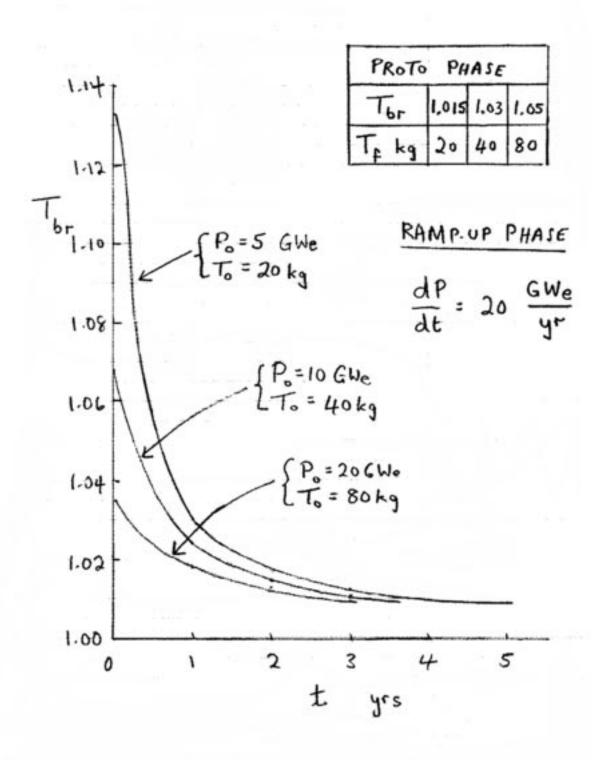




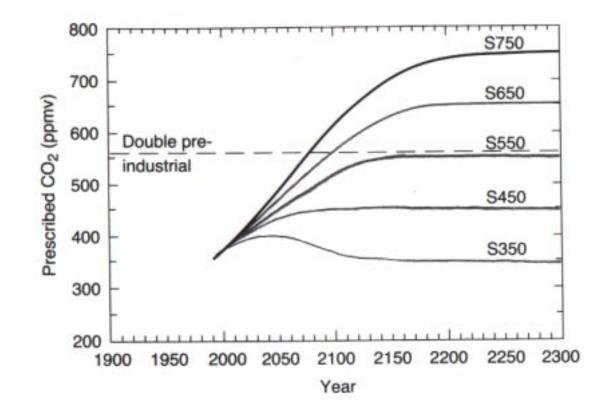
Vanadium Required Per year (for U.S.)





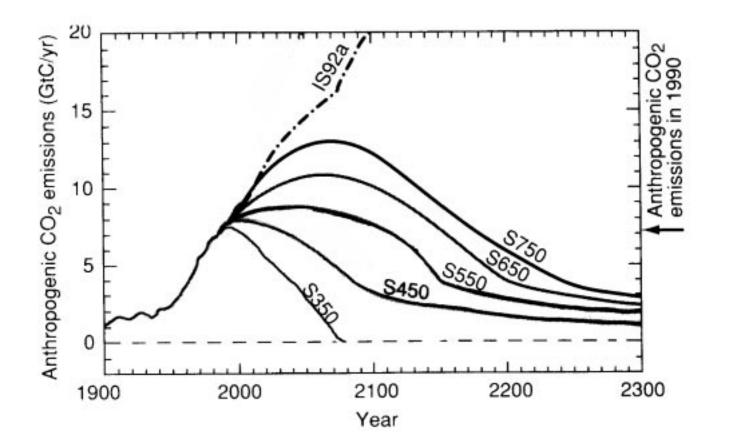


Projected CO₂ Concentrations



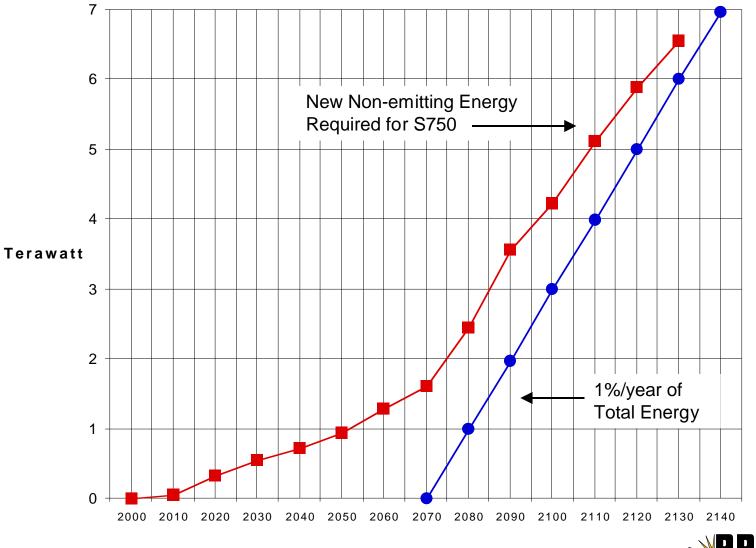
The emission profiles shown in the last figure are projected to result in the following atmospheric concentrations (with corresponding labels) of carbon dioxide.



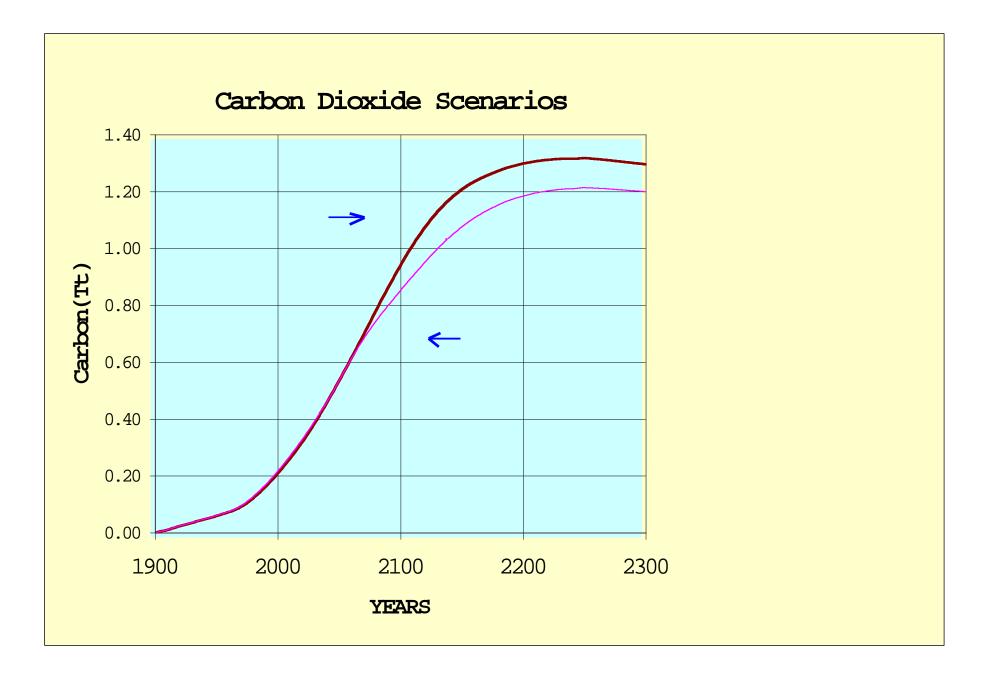




Projected Need for Non-carbon Producing Energy







Conclusion

- The number of major fusion cycles (experimental facilities) required and the time to commit to these facilities will determine the development time.
- A go ahead on ITER and a VNS will be required soon to support the assumed development schedule.
- It will be difficult to have a significant impact on the electrical power production during this century with a doubling model for implementation unless the doubling time is less than 7.5 years.
- If we can implement fusion commercialization as aggressively as the French and Canadians fission commercialization we can have a significant impact this century (requires bullet 2).
- The projected waste production from aggressive fusion commercialization in the U.S. will rapidly exceed the present level of licensed low-level waste storage.
- Aggressive fusion commercialization will require increases in production of resources such as vanadium.

